
Preset Input Signals

					Optional Board								
Si	gnal name	Horizontal Frequency (kHz)	Vertical Frequency (Hz)	Standard- Equipped Boards	TY-42TM6Y	TY-42TM6B/V	TY-42TM6A/Z	TY-42TM6P	TY-42TM6D	TY-42TM6G	TY-FB7SD	TY-FB7HD	TY-FB7HM
	NTSC	15.73	59.94	Υ	Υ	Υ							
site	PAL	15.63	50.00	Υ	Υ	Υ							
Composite	PAL60	15.73	59.94	Υ	Υ	Υ							
5	SECAM	15.63	50.00	Υ	Υ	Υ							
	Modified NTSC	15.73	59.94	Υ	Υ	Υ							
	525 (480)/60i	15.73	59.94	Υ	Υ		Υ	Υ		Υ	Υ	Υ	
	525 (480)/60p	31.47	59.94	Υ	Υ		Υ	Υ	Υ	Υ			Υ
	625 (575)/50i	15.63	50.00	Υ	Υ		Υ	Υ		Υ	Υ	Υ	
	625 (575)/50p	31.25	50.00	Υ	Υ		Υ	Υ	Υ	Υ			Υ
_	750 (720)/60p	45.00	60.00	Υ	Υ		Υ	Υ	Υ	Υ		Υ	Υ
Component	750 (720)/50p	37.50	50.00	Υ	Υ		Υ	Υ		Υ			
<u>e</u>	1125 (1080)/60i	33.75	60.00	Υ	Υ		Υ	Υ	Υ	Υ		Υ	Υ
5	1125 (1080)/50i	28.13	50.00	Υ	Υ		Υ	Υ		Υ		Υ	
	1125 (1080)/24sF	27.00	47.92	Υ	Υ		Υ	Υ		Υ		Υ	
	1125 (1080)/30p	33.75	30.00	Υ	Υ		Υ	Υ		Υ		Υ	
	1125 (1080)/25p	28.13	25.00	Υ	Υ		Υ	Υ		Υ		Υ	
	1125 (1080)/24p	27.00	24.00	Υ	Υ		Υ	Υ		Υ		Υ	
	1250 (1080)/50i	31.25	50.00	Υ	Υ		Υ	Υ		Υ			
	640 x 400 @70Hz	31.46	70.07	Υ	Υ		Υ	Υ		Υ			
	640 x 480 @60Hz	31.47	59.94	Υ	Υ		Υ	Υ	Υ	Υ			Υ
	640 x 480 @72Hz	37.86	72.81	Υ	Υ		Υ	Υ		Υ			
	640 x 480 @75Hz	37.50	75.00	Υ	Υ		Υ	Υ		Υ			
	640 x 480 @85Hz	43.27	85.01	Υ	Υ		Υ	Υ		Υ			
	852 x 480 @60Hz	31.47	59.94	Υ	Υ		Υ	Υ	Υ	Υ			
	800 x 600 @56Hz	35.16	56.25	Υ	Υ		Υ	Υ		Υ			
	800 x 600 @60Hz	37.88	60.32	Υ	Υ		Υ	Υ	Υ	Υ			
	800 x 600 @72Hz	48.08	72.19	Υ	Υ		Υ	Υ		Υ			
	800 x 600 @75Hz	46.88	75.00	Υ	Υ		Υ	Υ		Υ			
	800 x 600 @85Hz	53.67	85.06	Υ	Υ		Υ	Υ		Υ			
	1024 x 768 @60Hz	48.36	60.00	Υ	Υ		Υ	Υ	Υ	Υ			
	1024 x 768 @70Hz	56.48	70.07	Υ	Υ		Υ	Υ		Υ			
RGB	1024 x 768 @75Hz	60.02	75.03	Υ	Υ		Υ	Υ		Υ			
~	1024 x 768 @85Hz	68.68	85.00	Υ	Υ		Υ	Υ		Υ			
	1152 x 864 @75Hz	67.50	75.00	Υ	Υ		Υ	Υ		Υ			
	1280 x 960 @60Hz	60.00	60.00	Υ	Υ		Υ	Υ		Υ			
	1280 x 960 @85Hz	85.94	85.00	Υ	Υ		Υ	Υ		Υ			
	1280 x 1024 @60Hz	63.98	60.02	Υ	Υ		Υ	Υ		Υ			
	1280 x 1024 @75Hz	79.98	75.03	Υ	Υ		Υ	Υ		Υ			
	1280 x 1024 @85Hz	91.15	85.02	Υ	Υ		Υ	Υ		Υ			
	1600 x 1200 @60Hz	75.00	60.00	Υ	Υ		Υ	Υ		Υ			
	1600 x 1200 @65Hz	81.25	65.00	Υ	Υ		Υ	Υ		Υ			
	1066 x 600 @60Hz	37.88	60.32	Υ	Υ		Υ	Υ	Υ	Υ			
	1366 x 768 @60Hz	48.36	60.00	Υ	Υ		Υ	Υ	Υ	Υ			
	Mac 13" (640 x 480)	35.00	66.67	Υ	Υ		Υ	Υ		Υ			
	Mac 16" (832 x 624)	49.72	74.54	Υ	Υ		Υ	Υ		Υ			
	Mac 21" (1152 x 870)	68.68	75.06	Υ	Υ		Υ	Υ		Υ			

^{*} When a signal having a resolution that exceeds the panel resolution is input, a simplified display will be produced.

Serial RS232C: D-Sub 9-Pin (Female)



Pin Assignment and Signal Name

Pin No.	Signal name	Descriptions
1	CD	NC
2	RXD	Receive Data
3	TXD	Transmit Data
4	DTR	Not used
5	GND	Ground
6	DSR	Not used
7	RTS	Short Circuit
8	CTS	Short official
9	RI	NC

Transmitting Conditions

Signal Level	Complied with RS232C
Synchronous System	Start/Stop Synchronous
	Communication
Baud Rate	9600 bps
Parity	Nil
Character Length	8 bits
Stop Bit	1 bit
X Parameter	Nil

Supplied Remote Control

Comes with every Panasonic Plasma Display model.)

Remote Control Functions



Stand-by (On/Off)
Input Selection
Status
Surround On/Off
Sound Mute On/Off
Volume Up/Down
Normalization (N)
Exit (R)
Position/Action
Digital Zoom
Picture
Sound
Set Up
Picture Position/Size
Aspect
PC Mode Selection
Off Timer

Panasonic Broadcast & Television Systems Company

Division of Matsushita Electric Corporation of America

Executive Office: One Panasonic Way, 4E-7, Secaucus, NJ 07094 (201) 348-5300

EASTERN ZONE: One Panasonic Way, 4E-7, Secaucus, NJ 07094 (201) 348-7196

Central Region: 1707 N Randall Road E1-C-1, Elgin, IL 60123 (847) 468-5200

WESTERN ZONE: 3330 Cahuenga Blvd W., Los Angeles, CA 90068 (323) 436-3608

Government Marketing Department: 52 West Gude Drive, Rockville, MD 20850 (301) 738-3840

Panasonic Sales Company

Division of Matsushita Electric of Puerto Rico, Inc.

San Gabriel Industrial Park, 65th Infantry Ave., K.M.9.5, Carolina, PR 00630 (787) 750-4300

Panasonic Canada Inc.

5770 Ambler Drive, Mississauga, Ontario L4W 2T3 (905) 624-5010

Have assembly and installation done by a qualified electrician.

Simulated pictures on screen.


Specifications are subject to change without notice. Printed in Japan

USA04S-01

Panasonic ideas for life

Plasma Display





TH-65PHD7UY65-inch diagonal
High-Definiiton Plasma Display



TH-50PHD7UY50-inch diagonal
High-Definiiton Plasma Display



TH-42PHD7UY42-inch diagonal
High-Definiiton Plasma Display



TH-42PWD7UY 42-inch diagonal Wide Plasma Display



TH-37PWD7UY 37-inch diagonal Wide Plasma Display

Above and Beyond: The Panasonic Commitment to Customer Satisfaction

The Image Quality and Versatility You Need Today, the System Expandability You'll Want Tomorrow

New 65-inch plasma model for use in larger-thanconventional displays

Demand is rising for extra-large display screens, and Panasonic has the solution. Our new lineup of displays for professional applications includes a 65-inch plasma model that offers the superior image quality, extensive functions, and extendibility that make Panasonic an industry leader. The new unit suits any application calling for a supersize display. Use it in a directory in a building lobby, an information board for an airport, train station or other large public facility, or a monitor at event sites.

The ultimate in image quality — Expressivity that goes above and beyond previous limits

A host of Panasonic imaging technologies combine to achieve both the industry's highest gradation and outstanding 4,000:1* contrast. The accuracy and detail our displays provide cannot be adequately expressed by specifications alone. Their overall image quality goes far beyond conventional standards. They provide pictures with the kind of breathtaking beauty that stirs emotion.

Functions and expandability to meet a variety of applications

Dual Picture, Digital Zoom, multi-screen capability and other advanced functions enhance the usability of our displays. Our popular Multi-Function Slots are also provided. And we've expanded our lineup of optional terminal boards, making our displays solutions to an even wider range of customer needs.







Lets you connect an S-VHS VCR or video camera. This board has a video output terminal too, so you can also connect a sub-monitor device for image monitoring.

BNC Composite Video Terminal Board TY-42TM6B



Connection with digital equipment



Allows full-digital transmission of video signals, with no degradation. Allows reproduction of high-quality images from a DVD player, PC or other compatible digital equipment.

RGB (Digital) Terminal Board (DVI-D with HDCP) TY-42TM6D



Connection with PC



Lets you connect multiple PCs. Use it in conference rooms, class rooms, lecture halls and other sites where PCs are often used.

PC Input Terminal Board TY-42TM6P



Connection with broadcast equipment



Compatible with the SDI or HD-SDI (for HDTV) systems used by broadcasting stations. This board lets the plasma display reproduce crisp, clear images in a studio or control room.

SDI Terminal Board TY-FB7SD HD-SDI Terminal Board TY-FB7HD



Wireless connection



Lets the plasma display simultaneously signals from up to four notebook PCs. With a wireless connection, you can get a presentation or meeting under way quickly without taking the time and trouble to connect cables. Wireless Presentation Board TY-FB7WPU



Remote video distribution



For distant distribution of video images. Images can be sent to the plasma display in real time from distant equipment connected to the transmitter

Twisted-Pair-Cable Receiver Board (Video, Audio and PDP Control) KE0101CRBW



Multi-screen system configuration



This board allows the daisy chaining of multiple plasma displays, making it easy to configure a multi-screen system



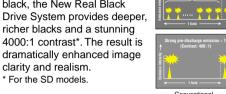
RGB Active-Through Terminal Board


The Industry's Best Overall Picture Quality

Technologies for Increasing Contrast and Gradation

Stunning 4000:1 Dark-Area Contrast* — **New Real Black Drive System**

By reducing the pre-discharge emission when reproducing black, the New Real Black Drive System provides deeper, richer blacks and a stunning 4000:1 contrast*. The result is dramatically enhanced image clarity and realism.





Even Higher Bright-Area Contrast — **Deep Black Filter**

The front protective glass of the plasma display panel incorporates a Deep Black Filter that suppresses light transmittance and slashes the amount of external light reflected. This helps our displays achieve the industry's highest level of contrast when viewed in bright surroundings

2.048 Shades of Gradation in Dark Scenes — **New Super Real Gamma System**

In scenes with low brightness levels, the New Super Real Gamma System reproduces gradation in steps equivalent to 2,048 shades. In other words, this original, non-linear signal processing system provides superior performance at brightness levels where the human eye sees best. As a result, it adds subtle nuances to darker scenes and gives images greater depth.





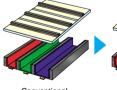


Technologies for Increasing Brightness

10% Brighter Images — **New MACH Panel with Bounded Cell Structure** The New MACH (Multi-

facet Asymmetrical Configuration Hyper-pixel) Panel features a bounded cell structure in which wall-like ribs are used to wrap each individual cell. By increasing the area in which the phosphor can

be applied, this





Conventional

New bounded cell

dramatically improves both light-emitting efficiency and intensity. Furthermore, improvements to the drive circuit and plasma gas inside the panel have enabled Panasonic to boost peak brightness while actually lowering power consumption compared with our previous models. As a result, peak brightness is boosted by 10% compared with a previous Panasonic model.

The new panel structure boasts a long service life of 60.000 hours*. A newly developed phosphor also raises the plasma displays' resistance to static-image screen burning to the same level as CRT

* The time until panel brightness is reduced to half its initial level. The service life given above is intended as a guideline when displaying standard moving images. However, this time varies depending on the content of the images displayed and the usage environment

High-Contrast Images with a High S/N Ratio — **Adaptive AGC**

Our previous automatic gain control (AGC) detected the brightness level of the entire image, then boosted it as necessary. This had a drawback, in that it tended to increase noise and black-out parts of the image where the video signal did not require boosting. Adaptive AGC raises contrast while suppressing noise by detecting and boosting only the image edges.

Note: The default setting for the Adaptive AGC is OFF.





Technologies for Improving Picture Clarity and

Cleaner Moving Images — **High-Precision MPD Noise Reduction**

This newly developed technology dramatically reduces MPD (Motion Picture Disturbance) noise to deliver crisp, clean moving images. Using a Panasonic original algorithm, it detects motion patterns that tend to generate noise and makes the necessary adjustments to maximize image quality. And it does this without diminishing the quality of stationary objects, such as those in the background.





Vibrant Colors and Natural Skin Tones — 3D Color Management System

3D Color Management System is a new correction process that works in a three-dimensional color matrix (hue, saturation, and brightness) rather than the conventional two-dimensional color difference plane. By correcting hue and brightness independently and providing finer control, this process delivers vibrant colors and natural

Note: The default setting for the 3D Color Management System is OFF.

Technologies for Enhancing Resolution and Sharpness

Better Vertical Resolution — Active I/P Conversion

The Active I/P (Interlace/Progressive) Conversion system detects slow movements more precisely by increasing the range for detecting moving-picture and still-picture pixels. This reduces I/P conversion noise that often occurs when reproducing tiny movements, thereby producing crisper images while raising the vertical resolution in interlaced images.





Functions that Improve Usability

Two Different Images on One Screen — **Dual Picture Mode**

You can simultaneously display images from any two different kinds of AV sources connected. Or, adding one of the optional terminal boards lets you display images from two of the same type of image source, such as two PCs or two DVD players. This function allows you to take full advantage of the plasma display's large screen.







a small picture on the right side of

Picture-In-Picture mode

Up to 4x Enlargement of Image Zones — **Digital Zoom**

This function lets you enlarge a portion of an image by up to four times normal size and display it on the full screen. Use this function to give your presentations greater impact.

* Digital Zoom does not work in Dual Picture mode. Images of SXGA resolution or higher from a PC or RGB source may not enlarge correctly. Some degradation occurs when images are enlarged.








Huge Display Equivalent to 260-inches — **Multi-Screen Applications**

The built-in image-enlarging function makes it easier to set up multiscreen displays featuring four (2 x 2), nine (3 x 3), or sixteen (4 x 4) units. For example, with sixteen 65-inch displays you can configure a huge display equivalent to 260 inches by simply connecting ordinary cables. That's the kind of display that catches eyes at shopping malls and event sites. This function works with component video signals, so you can use enlarged images from DVD and other high-quality sources in your

* The image-enlarging function operates on video signal and on PC/RGB signal up to XGA mode. However. a normal display may not be obtained with some PC/RGB signals.

display.



Note: The ambient temperature varies depending on the installation location. Provide sufficient air conditioning for surrounding conditions.

Enhanced Screen Saver Functions

A variety of screen saver functions help minimize the risk of uneven phosphor aging. You can also use the timer to set the screen saver operating cycles, operating time, and start and stop times. This lets you make settings that match your application.

• White Bar Scroll: White bars move across the screen from left to right at regular intervals. Good for ordinary still-image displays.

Screen Reversal: Displays images with the black and white reversed. Good for text displays.





• Side Panel Adjustment:

Brightens the black bands on the sides of the screen when displaying images in the 4:3 format.





- Wobbling: Shifts the image's position by several pixels at fixed
- Peak Limit Mode: Lowers the peak brightness level (image contrast) by 30%.

Energy-Saving Functions

A broad range of environment-friendly functions help minimize energy consumption.

• DPMS (Display Power Management Signaling)

Power is automatically turned on or off in response to a sync signal from the PC connected to the built-in PC input terminal.

Auto Power Off

When you're using a device connected to the multi-function slots. the display panel goes into standby mode after about 10 minutes if no sync signal is received.

• Power Save Mode

Reduces the display's brightness.

• Standby Power Save Mode

Reduces power consumption when on standby. (Start-up may take a few moments once the display is in this mode.)

Front Button Control

The five buttons on the front bezel give you instant access to all major functions via an easy-to-read on-screen menu display.



Fan-Less Quiet Operation Our "silence engineering" has eliminated the

need for a fan — and fan noise — giving you the kind of quiet operation that makes for a more pleasant viewing experience. (TH-65PHD7 and TH-50PHD7 feature a noise-suppressing silence design.)

Vertical Mounting

Panasonic plasma display can be positioned vertically to display portrait images and can serve as an effective storefront electronic signboard.

 Optional Fan Kit for Vertical **Mounting Applications**

TY-UPK50HV7 (for TH-50PHD7) TY-UPK42HV7 (for TH-42PHD7) * Operating temperature: 32 to 95°F



Multi-Function Slots Accommodate a Host of Uses

Multi-Function Slots

In addition to the fixed input interface, the Panasonic plasma display has three (or two) interchangeable slots that let you add different combinations of optional terminal boards. This gives you the flexibility to add digital or analog capabilities, as necessary, and to customize your system for specific needs.

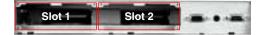


• Multi-Function Slots on 65", 50" and 42" Models

These models come equipped with the standard terminal boards mounted in slots 2 and 3. You can mount an optional terminal board in slot 1. Or, you can remove the standard terminal boards and mount up to three optional boards.



• Multi-Function Slots on the 37" Model These models come with the standard terminal boards mounted in slots 1 and 2. You can remove the standard boards and mount one or two optional boards.



Optional Terminal Boards

RGB Active Through Terminal Board (mounts in slots 1 & 2)

This board sends the signal that's input via the PC1 IN terminal to a second plasma display connected to the PC1 OUT terminal. Up to nine plasma displays can be connected together. This connectability adds convenience when configuring a multi-screen system.



TY-42TM6G

RGB (Digital) Terminal Board (DVI-D w/HDCP) (mounts in slot 1 or 2)

Lets you connect a PC that outputs digital RGB signals (DVI compliant). Adding this board permits you to display images with the equivalent of 4,096 gradation levels.

TY-42TM6D



PC Input Terminal Board (mounts in any slot)

Lets you display images from two or

* Does not support the DPMS function.





* The characters in red are added for explanation.

Component /Composite Video Terminal Board (mounts in slots 1 & 2, or slots 2 & 3)

Lets you connect a wide range of input sources, from composite video, Svideo, and component video signals to RGB signals.

TY-42TM6Y

TY-42TM6Z



Component Video Terminal Board (mounts in any slot)

Lets you connect devices that output component video signals, such as DVD players or set-top boxes, or devices that output RGB signals

Accepts only RGB signals with "SYNC ON G".

BNC Component Video Terminal Board TY-42TM6A



Composite Video Terminal Board (mounts in slot 1 or 2)

Lets you connect a VCR, video camera or other video equipment. (Supports through-out configurations.)

BNC Composite Video Terminal Board TY-42TM6B



RCA Composite Video Terminal Board TY-42TM6V



Wireless Presentation Board

- Allows wireless connection (IEEE 802.11b compliant) of the plasma display and a PC.
- Displays images from 4 PCs simultaneously.
- Lets you control plasma displays with a Web browser.



* The photo above does not show the actual final product appearance. The wireless card is covered by a net when shipped

TY-FB7WPU (mounts in slot 1)

* Not compatible with the 6-series plasma display models.

Standards compliance	IEEE 802.11b
Frequency range	2.4 GHz
System Configuration	Required by Wireless Manager ME
0S	Windows XP/2000/ME/98 SE
CPU	Pentium III or compatible processor (Recommended: Intel Celeron 633 MHz
	or faster. Processing speed of 800 MHz or faster required for Live mode.)
Memory	64 MB or more (128 MB or more for Windows XP/2000)
HDD	44 MB or more of available disk space
Required hardware	CD-ROM drive
	Built-in wireless LAN function or wireless LAN card supporting IEEE802.11b
Web browser	Microsoft Internet Explorer 6.0 or newer, Netscape Communicator 7.0 or newe

Main Functions

Live Mode: This mode projects the screen from one PC onto the entire plasma display. It also lets you change the shape of the mouse pointer on the display screen, and handle PC cursor key operations with the remote control.

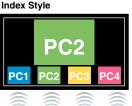
Multi Live Mode: This mode lets you display up to four PC screens simultaneously.





to show up to four PC screens at the same time.

Index Style



Shows up to four PC screens as thumbnail images at the bottom of the display screen. Any of these can then be enlarged by remote control.

Remote Control: You have complete remote control of a variety of functions from your PC Web browser, including plasma display power ON/OFF, screen aspect ratio, and input switching.

SDI/HD-SDI Terminal Board

- Support the same serial digital interface (SDI) that is used in broadcasting.
- Provide fully digital transmission for clear, clean image displays.
- The TY-FB7HD supports HDTV.





SDI Terminal Board

TY-FB7SD (mounts in slot 1 or 2)

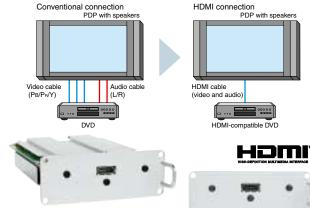
HD-SDI Terminal Board TY-FB7HD (mounts in slot 1 or 2)

* Not compatible with the 6-series plasma display models.

	11-50/90	11-го/пи
Standards compliance	SMPTE259M-C	SMPTE292M, SMPTE259M-C
Compatible video	525/59.94i	525/59.94i, 625/50i, 750/60p: 59.94p, 1125/30p, 1125/24p,
format	625/50i	1125/60i: 59.94i, 1125/50i, 1125/24sF: 23.98sF

HDMI Terminal Board

- Supports HDMI, the next-generation digital broadcast standard.
- Enables fully digital connection of signals from HDMI-compatible DVD players and other digital equipment for blur-free images with no color
- Transmits both video and audio signals over a single cable.



TY-FB7HM (mounts in slot 1 or 2)

	* Not compatible with the 6-series plasma display models
Specifications	
Standards compliance	HDMI ver.1.1
Compatible video	525/60p, 625/50p, 750/60p, 1125/60i
format	VGA60

HDMI Licensing, LLC

Plasma System Solutions

Digital Signage/Narrowcasting System Complete with Touch Panel

Easy, interactive content distribution system for retail chains and public spaces such as shopping malls, office buildings and hotels

• Constructing a Multi-Language Environment

In contrast with conventional methods, in which several information panels are prepared in different languages, this digital system allows visitors to simply touch the panel itself to switch to the language they want. It is a highly effective and efficient way to offer people the content that they want to see.

• Flexible Content Control

Each Controller fits inside the Plasma and has a unique IP address, allowing content to be streamed to the Plasma on any LAN, modem. Internet or Satellite network. It speeds up the process of updating information, and any combination of Plasmas can be controlled locally or from a central location.

Space-Saving and Easy to install

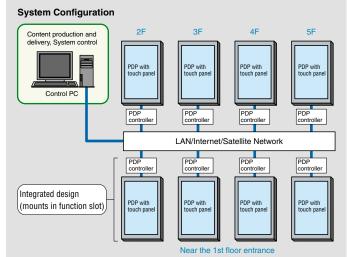
We have slimmed down the display system by incorporating the optional PDP Controller (see page 17) right inside the plasma display. It requires only two connections, power and network.

• Universal System Design

Since the entire system is configured in a Windows environment, the Controller is compatible with a wide variety of off-the-shelf software applications.







- * You can configure a 50-inch display and control system with a slim 4.6-inch profile by simply combining the TH-50PHD7 Plasma Display and TY-TP50P6-S Touch Panel, then mounting the PLUG-VC250 PDP

Controller in the function slot of the plasma display.

* Content is distributed by a centralized control PC in an office and stored in the hard disk of each PDP controller, ready to be displayed by touch

Information System Using the Twisted-Pair-Cable Receiver Board

Displaying up-to-date information such as transportation schedule changes, stock market conditions, and countless other possible subjects.

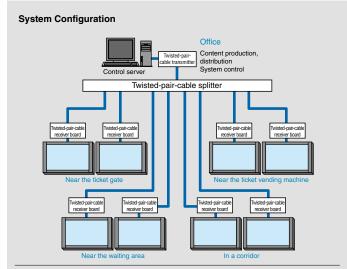
• Real-Time Information Bulletins

The use of the CAT5e twisted-pair cable allows content to be sent from the server in real-time, for instant response to events such as sudden changes in transportation schedules or accident information as it becomes available.

- Long-Distance Transmission of High-Quality Video Signals High-resolution XGA images, sound and RS232C control signal are transmitted approximately 492 ft. over a single cable. PDP control signals can also be sent over the same cable to allow remote operation of power ON/OFF and other functions.
- Higher Signal Quality, Lower Costs, and Easier Installation Thin, lightweight CAT5e twisted-pair cables do a better job of preventing signal degradation than coaxial cables. They also reduce costs and shorten the time needed for installation.







- *By mounting the KE0101CRBW Twisted-Pair-Cable Receiver Board (video, audio and control) in the plasma display, images can be sent to the display from an office up to 492 feet away.
- *Using the KE0108CHDW Twisted-Pair-Cable Splitter, several plasma displays can be connected in a cascade configuration.

Multi-Presentation System Using a Variety of Peripheral Equipment

Supports diverse video sources. Mount peripherals to the plasma display to take advantage of its detailed images and wide viewing angle.

No Complicated Connections

You can connect multiple notebook PCs to a single plasma display by simply making the appropriate network settings. Naturally, this means that the conference room is neater, because there are no connection cables to clutter it up. The display can also be controlled by the PCs.

• Display Four PC Screens at the Same Time

It is easy to hold group presentations, because the screen images of up to four PCs can be displayed simultaneously.

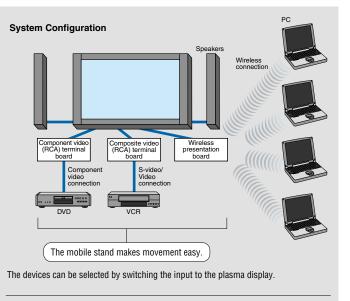
• A Wealth of Functions in a Compact System

The large screen and wide viewing angle of the plasma display make it ideal for use in discussions. You can optimise it even further by adding an array of peripheral equipment:

- Mounting a component video terminal board lets it receive the input of high-resolution DVD signals.
- Mounting a composite video terminal board enables connection of various analog equipment.

You can select the input for whichever video source you want easily with the remote control. And you can mount the entire system to a wheeled stand, for easy movement.





- * When equipped with the TY-FB7WPU Wireless Presentation Board, the TY-42TM6V Composite Video Terminal (RCA) Board, and the TY-42TM6Z Component Video Terminal (RCA) Board, the TH-50PHD7 Plasma Display is ready to connect to a wide range of equipment
- * The TY-ST42PF3 Mobile Stand with casters (see page 15 for details).

Multi-Screen System Using RGB Active Through Terminal Board

Eye-catching huge display system at shopping malls and event sites

• Easy-to-Configure Multi-Screen System at a

This system shows DVD video and PC data on a giant 9-screen (3 x 3) display. This system, which requires no image enlargement device, makes it possible to have a multi-screen system at a low cost.

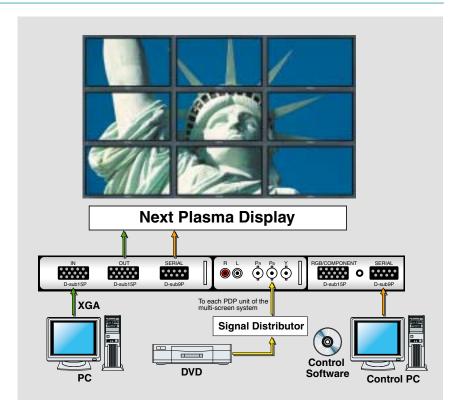
• Easy-to-See Information

The system displays enlarged XGA images with excellent quality.

Various Display Patterns and Powerful Impact A "control PC" connected through a serial interface

lets you switch the input sources and control various display patterns.





9

An Unlimited Range of Professional Applications

In-Store Display



TESCO, London, UK






Education





KONAMI SCHOOL, Tokyo, Japan School, Addis Ababa, Ethiopia

Information



G/Souge Wath

ANA HOTEL TOKYO, Tokyo, Japan

Cosmos Bank, Taipei, Taiwan

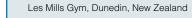






Amusement







11

Smooths, Los Angeles, USA

High Definition Models





High Definition Plasma Display



TH-65PHD7UY

65-inch (165 cm) diagonal High Definition Plasma Display

TH-50PHD7UY 50-inch (127 cm) diagonal

TH-42PHD7UY
42-inch (106 cm) diagonal
High Definition Plasma Display


Specifications

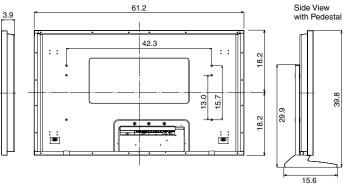
		TH-65PHD7UY	TH-50PHD7UY	TH-42PHD7UY		
DISPLAY						
Screen Size	re Diagonal 65" (1,645 mm) 50" (1,269 mm)		50" (1,269 mm)	42" (1,056 mm)		
(Effective)	WxH	56.5" x 31.7" (1,434 x 806 mm)	43.5" x 24.5" (1,106 x 622 mm)	36.2" x 20.4" (920 x 518 mm)		
Screen Aspect		16 : 9 Wide	16 : 9 Wide	16 : 9 Wide		
Number of Pixe	els	1,049,088 (1366 x 768)	786,432 (1024 x 768)		
Pixel Pitch (H)	κV)	1.05 x 1.05 mm	0.81 x 0.81 mm	0.90 x 0.675 mm		
Displayable Co	lors	3,620 million colors	3,620 million colors	3,620 million colors		
Contrast Ratio		3000 : 1	3000 : 1	3000 : 1		
Viewing Angle		Horizontal: I	More than 160°; Vertical: Mo	re than 160°		
Color System		NTSC/PAL/SECAM/PAL 60Hz/M-NTSC				
Audio Output		20 W (10 W x 2)	16 W (8 W x 2)	16 W (8 W x 2)		
On-Screen Dis	play	US English/UK English/Spanish/French/German/Italian/Chinese/Japanese				
Screen Coating)	AR (Anti-Reflection) Coating				
GENERAL		,				
Power Supply		AC 120 V, 50/60Hz	AC 120 V, 50/60Hz	AC 120 V, 50/60Hz		
Power Consum	nption	695 W	480 W	357 W		
	Stand-by	Save On: 0.8 W, Off: 1.0 W	Save On: 0.5 W, Off: 0.8 W	Save On: 0.5 W, Off: 0.8 W		
Dimensions (W	/ x H x D)	61.2"x 36.4"x 3.9"	47.6" x 28.5" x 3.7"	40.2″x 24″x 3.5″		
		(1554 x 925 x 99 mm)	(1210 x 724 x 95 mm)	(1020 x 610 x 89 mm)		
Weight		179.7 lbs. (81.5 kg)	94.8 lbs. (43.0 kg)	66.1 lbs. (30.0 kg)		
Operating Tem	perature		32°F — 104°F (0°C — 40°C))		
Operating Hum	nidity	20% — 80% (Non condensation)				
EMI Regulation	ns	FCC Part 15 Class A Digital Equipment				
Safety Standar	ds	UL6500/C-UL (CAN/CSA-E65-94)				

	TH-65PHD7UY	TH-65PHD7UY TH-50PHD7UY TH-42PHD7UY						
TERMINALS	TERMINALS							
Composite Video Input	BNC coaxial x 1, 1.0 Vp-p (75 ohms or high impedance)							
Composite Video Output	BNC coaxial x	1, 1.0 Vp-p (75 ohms or hig	h impedance)					
S-Video Input	S terminal x 1, Y	: 1 Vp-p (75 ohms), C: 0.286	S Vp-p (75 ohms)					
Audio Input (for Video)	RCA p	hono type connectors (L, R)	(1 set)					
PC Input (RGB/Component)	Mini D-sub 15-pin x 1							
	(VGA, SVGA, XGA display & SXGA, UXGA compressed display)							
	fH:	15 — 110 kHz; fV: 48 — 120) Hz					
Audio Input (for PC)		M3 stereo plug						
Component/R,G,B Input	BNC coaxia	I x 3 (Y, PB, Pr or R, G, B [SY	'NC ON G])					
	Y/G: 1.0 Vp-p/compos	ite (75 ohms); 0.7 Vp-p/non-	-composite (75 ohms)					
	Р	B/B, P _R /R: 0.7 Vp-p (75 ohm:	s)					
Audio Input	RCA phono type connectors (L, R) (1 set)							
(for Component/R,G,B)								
Serial (RS232C)		D-Sub 9-pin (Female)						

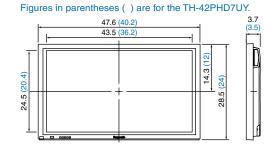
Dimensions (Unit: inch)

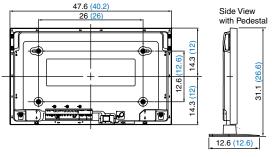
TH-65PHD7UY





TH-50PHD7UY TH-42PHD7UY





Standard Definition Models



TH-42PWD7UY 42-inch (106 cm) diagonal

Wide Plasma Display



TH-37PWD7UY

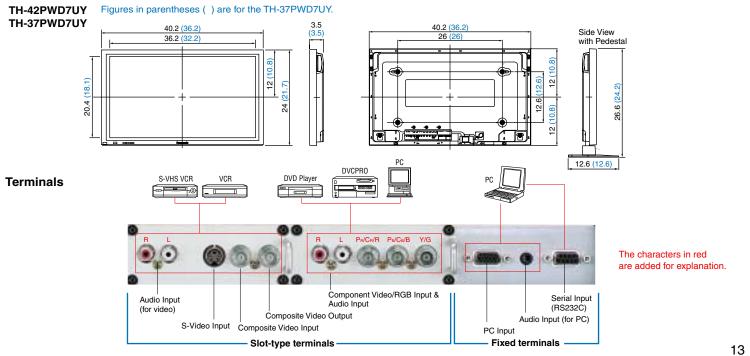
37-inch (94 cm) diagonal Wide Plasma Display

Specifications

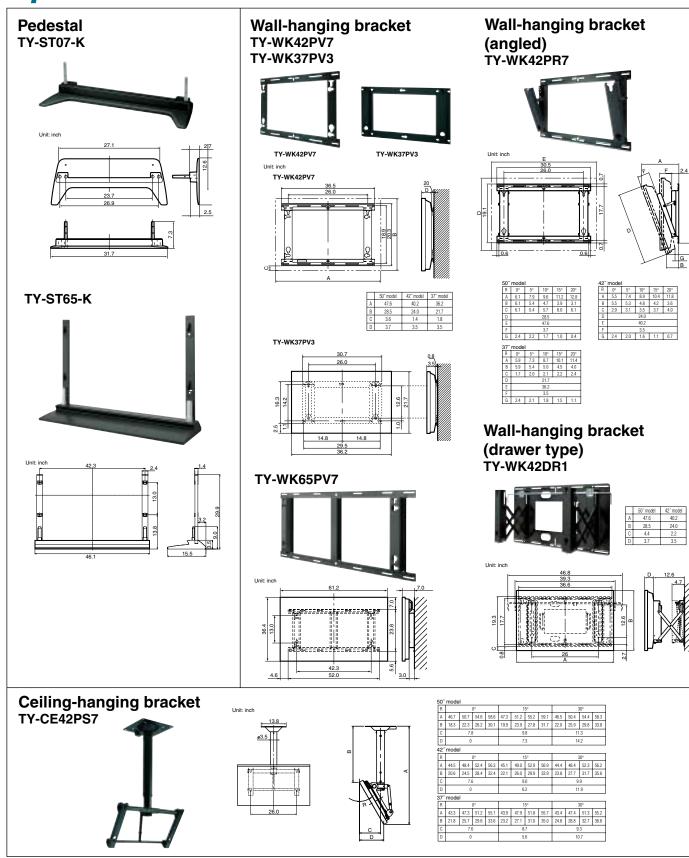
	TH-42PWD7UY	TH-37PWD7UY			
DISPLAY	12. 112.01				
Screen Size Diagonal	42" (1,056 mm)	37" (939 mm)			
(Effective) W x H	36.2"x 20.4" (920 x 518 mm)	32.2" x 18.1" (818 x 461 mm)			
Screen Aspect	16 : 9 Wide	16 : 9 Wide			
Number of Pixels	408,960 (852 x 480) pixels	408,960 (852 x 480) pixels			
Pixel Pitch (H x V)	1.08 x 1.08 mm	0.96 x 0.96 mm			
Displayable Colors	3,620 million colors	3,620 million colors			
Contrast Ratio	4000 : 1	4000 : 1			
Viewing Angle	Horizontal: More than 160°	; Vertical: More than 160°			
Color System	NTSC/PAL/SECAM/PAL 60Hz/M-NTSC				
Audio Output	16 W (8 W x 2)	16 W (8 W x 2)			
On-Screen Display	US English/UK English/Spanish/French/German/Italian/Chinese/Japanese				
Screen Coating	AR (Anti-Reflection) Coating	AR (Anti-Reflection) Coating			
GENERAL					
Power Supply	AC 120 V, 50/60Hz	AC 120 V, 50/60Hz			
Power Consumption	290 W	225 W			
Stand-by	Save On: 0.5 W, Off: 0.8 W	Save On: 0.5 W, Off: 0.8 W			
Dimensions (W x H x D)	40.2" x 24" x 3.5"	36.2" x 21.7" x 3.5"			
	(1020 x 610 x 89 mm)	(920 x 550 x 89 mm)			
Weight	63.9 lbs. (29.0 kg)	54.0 lbs. (24.5 kg)			
Operating Temperature	32°F — 104°F (0°C — 40°C)	32°F — 104°F (0°C — 40°C)			
Operating Humidity	20% — 80% (Non condensation)	20% — 80% (Non condensation)			
EMI Regulations	FCC Part 15 Class A Digital Equipment				
Safety Standards	UL6500/C-UL (CAN/CSA-E65-94)				
Sarety Standards	UL6500/C-UL (CAN/CSA-E65-94)				

	TH-42PWD7UY TH-37PWD7UY					
TERMINALS						
Composite Video Input	BNC coaxial x 1, 1.0 Vp-p (75 ohms or high impedance)					
Composite Video Output	BNC coaxial x 1, 1.0 Vp-p (75 ohms or high impedance)					
S-Video Input	S terminal x 1, Y: 1 Vp-p (75 ohms), C: 0.286 Vp-p (75 ohms)					
Audio Input (for Video)	RCA phono type connectors (L, R) (1 set)					
PC Input (RGB/Component)	Mini D-sub	15-pin x 1				
	(VGA display & SVGA, XGA, SXGA, UXGA compressed display)					
	fH: 15 — 110 kHz; fV: 48 — 120 Hz					
Audio Input (for PC)	M3 ster	eo plug				
Component/R,G,B Input	BNC coaxial x 3 (Y, PB, PR	or R, G, B [SYNC ON G])				
	Y/G: 1.0 Vp-p/composite (75 ohms);	0.7 Vp-p/non-composite (75 ohms)				
	PB/B, P _R /R: 0.7	Vp-p (75 ohms)				
Audio Input	RCA phono type connectors (L, R) (1 set)					
(for Component/R,G,B)						
Serial (RS232C)	D-Sub 9-pin (Female)	D-Sub 9-pin (Female)				

Dimensions (Unit: inch)

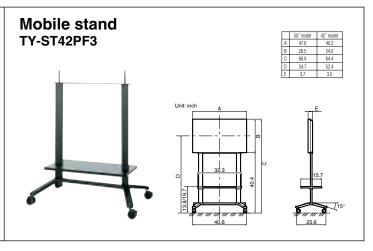


Options



0										
Compatible Models at a Glance ●: Compatible;—: Not compatible									Not compatible	
	TY-ST65-K	TY-ST07-K	TY-WK42DR1	TY-WK65PV7	TY-WK42PV7	TY-WK37PV3	TY-WK42PR7	TY-ST42PW1	TY-ST42PF3	TY-CE42PS7
TH-65PHD7UY	•	_	_	•	_	_	_	_	_	_
TH-50PHD7UY	_	•	•	_	•	_	•	•	•	•
TH-42PHD7UY	_	•	•	_	•	_	•	•	•	•
TH-42PWD7UY	_	•	•	_	•	_	•	•	•	•
TU 27DWD7IIV										

Wall stand TY-ST42PW1



Touch panel



TY-TP50P6-S (for TH-50PHD7UY) **TY-TP42P6-S** (for TH-42PHD7UY/42PWD7UY)

This add-on touch panel lets you write directly onto the screen with a light touch. Ideal for adding written comments during a presentation or meeting.

- Highly reliable optical sensor system
- Outstanding resolution, easy operation
- Thin design makes a precise fit with display screen
- Lets you use display as a "whiteboard"



Note: You cannot mount both a touch panel and the optional speakers at the same time.

Snecifications

	TY-TP50P6-S	TY-TP42P6-S				
Applicable display devices	Panasonic 50" plasma display	Panasonic 42" plasma display				
Power supply (voltage)	DC + 5V ±10% (Through USB)					
Electric current	DC + 5V, M	DC + 5V, Max 400mA				
Detection system	Infrared ray	interruption				
Panel aperture (W x H)	44.0" x 24.9" (1118 x 632 mm)	36.6" x 20.7" (928.5 x 526.5 mm)				
Detection range (W x H)	43.3" x 24.4" (1100 x 620 mm)	36.1" x 20.3" (916 x 516 mm)				
Effective detection range	Above detection range + 1.0 m	nm top, bottom, right, and left				
Operating modes	Input point, Continuous, Mo	oving, End point detection*1				
Resolution (W x H)	2201 x 1241*1	1833 x 1033*1				
Detection pitch	2.0 x 2.0 mm					
Output system	Coordinate output					
Optical elements	276 (H) x 156 (V)	230 (H) x 130 (V)				
Optical element pitch	4.0 x 4	.0 mm				
Minimum stylus	6.0 x 6	.0 mm				
Scan speed	First touch: 30 msec/frame ma:	x., Moving: 5 msec/frame max.				
Interface	USB1.1 compliant; Signal: +DATA, -DA	ATA, VCC, GND; I/F connector: TYPE B				
Panel shape	Integrated flat panel controller					
Dimensions (W x H x D)	49.4" x 29.4" x 2.7" (1256 x 748 x 69 mm)	42" x 25" x 2.7" (1066 x 634 x 69 mm)				
Depth when mounted	4.6" (118 mm)	4.3" (110 mm)				
Weight (excluding brackets)	9.3 lbs. (4.2 kg)	7.7 lbs. (3.5 kg)				
Escutcheon (frame)	Aluminum					
USB driver/Applicable OS	Windows® 98SE/2000/ME/XP					
When using the specific driver coftware						

^{*1} When using the specific driver software.

Detachable stereo speakers



TY-SP65P7W-K (for TH-65PHD7UY)

Configuration: 2-way, 3-speaker

Dimensions (W x H x D): 3.9" x 36.4" x 3.5" (100 x 925 x 90 mm) Weight: 4.9 lbs. (2.2 kg)/each

TY-SP50P5W-K (for TH-50PHD7UY)

Configuration: 2-way, 3-speaker

Dimensions (W x H x D): 4.1" x 28.5" x 3.5" (104 x 724 x 89 mm) Weight: 5.1 lbs. (2.3 kg)/each

TY-SP42P5W-K (for TH-42PHD7UY/42PWD7UY)

Configuration: 2-way, 3-speaker

Dimensions (W x H x D): 4.1" x 24" x 3.5" (104 x 610 x 89 mm) Weight: 4.6 lbs. (2.1 kg)/each

TY-SP37P5W-K (for TH-37PWD7UY)

Configuration: 2-way, 3-speaker

Dimensions (W x H x D): 4.1" x 21.7" x 3.5" (104 x 550 x 89 mm)

Weight: 4.6 lbs. (2.1 kg)/each

Peripherals

Twisted-Pair-Cable Receiver Board

- The Twisted-Pair-Cable Receiver Board makes it possible, using a single CAT5e cable, to simultaneously send video signal (RGB, component, or composite), audio signal and the PDP control
- * To send a composite video signal, the Composite Video Terminal Board (TY-42TM6Y, 42TM6B or 42TM6V) must be mounted in the slot of PDP.
- This reduces both costs and setup time compared with a conventional BNC cable connection.
- XGA signals (1024 x 768 pixels) can be sent up to 492 ft.
- Because the Twisted-Pair-Cable Receiver Board mounts in a multifunction slot, it runs on power supplied by the PDP and takes up no additional equipment space.

http://www.kowa.co.jp/i-master/cat5-eng

* The KE0202CT2W and the KE0101CRBW are designed and manufactured by Kowa Company Ltd. for Panasonic plasma displays, and the products are branded as KOWA. (KOWA is a registered trademark of Kowa Company Ltd.)

> Twisted-Pair-Cable Transmitter

KE0202CT2W

UXGA

SXGA

XGA

SVGA

VGA

Twisted-Pair-Cable Receiver Board

Mounted in slot of the PDP's rear panel.

Transmission distance (approx.)

328 ft.

492 ft.

394 ft

591 ft

656 ft.



KE0101CRBW (Video, audio and PDP control signals) (Mounts in any slot*)

Specifications (KE0101CRBW)

Extension cable CAT5e

Video signal 0 Audio signal

0

PDP control signal

Simultaneous multi-signal

transmission using a

single CAT5e cable

* Should be mounted in slot 1 to send the PDP control signal. PDP control signal transmission is one-way.

Applicable displays	Panasonic Plasma Displays
Input channel	1 input system for extension
Output channel	1 system (internal connector) for RGB
	or 1 system (extrenal connector) for Video,
	1 system for sound and 1 system for RS232C
Extension cable	CAT5/CAT5e/CAT6
Video output signal	Analog RGB: 0.7Vp-p (75 ohms); HD, VD: TTL
	Component: Y: 1.0Vp-p (75 ohms) sync signal included
	P _B , P _R : ± 0.35Vp-p (75 ohms)
	Video: 1.0Vp-p (75 ohms)
Power supply	Supplied from the plasma display
Power consumption	Approx. 6 W
Specifications (KE020	2CT2W)
Input channel	1 each for video (RGB and video)
	1 each for audio and 1 for RS-232C
Output channel	1 each for monitor output (RGB, video, and audio)
	1 for extension output (2 division)
	1 for extension output (2 division)
Extension cable	CAT5/CAT5e/CAT6
Video output signal	Analog RGB: 0.7Vp-p (75 ohms); HD, VD: TTL
	Component: Y: 1.0Vp-p (75 ohms) sync signal included
	P _B , P _R : ± 0.35Vp-p (75 ohms)
	Video: 1.0Vp-p (75 ohms)
Power supply	AC 100 — 240 V, 50/60 hz
Power consumption	Approx. 10 W
Specifications (KE010	BCHDW)
Input channel	1 input for CAT5e
Output channel	8 outputs for CAT5e
Input connector	RJ-45 connector
Output connector	RJ-45 connector

16

Networked MPEG2 Player

- Mounts in the function slot to reduce wiring and save space. The local remote control allows playback control without the need for a mouse and keyboard.
- Video signals are transmitted digitally to ensure crisp, clear images.
- The hardware decoder produces DVD-level image quality by supporting MPEG2 MP@ML (Main Profile@Main Level) transport. High-bit-rate data also streams smoothly because all playback data is first stored in the
- Combination with the BB-SMG700 Management Software makes it possible to schedule the distribution of motion video, still images and other content, and deliver over a LAN or Internet.





Sne	ecifications	Additional Christian Status indicator			
Opt					
Hardware	Applicable displays	Panasonic Plasma Displays			
	HDD capacity	Approx. 20 GB ^{*1}			
	External jacks	10BASE-T/100BASE-TX (RJ-45), Audio output (Stereo mini jack*2)			
	Power supply	Supplied from plasma display (DC 14V)			
	Power consumption	Approx. 14V/0.7A max.			
Software	Web browser	HTML4.01 subset, partial CSS1 and CSS2			
		ECMA Script 262 3rd edition (JavaScript 1.5 equivalent)			
		Partial DOM Level 1, Level 2 and Dynamic HTML			
	Applicable servers	Management Software BB-SMG700*3			
	Data distribution protocol	Proprietary method (block data distribution with error-triggered retransmission function and encoding process)			
MPEG	Image	MPEG2 PS, MPEG2 TS, MP@ML			
	Audio	Linear PCM*4, MPEG Audio Layer 1, Layer 2			
	Maximum bit rate	10 Mbps (in storage and playback)			

*1: Part of this capacity is used by the system. *2: Exclusive use with internal connection.
*3: Some functions are performed jointly with the BB-SMG700. *4: At sampling frequency of 48kHz.

BB-SMG700 Management Software

Controls up to 100 plasma display panels. This application contains all of the functions necessary for video

BB-SMG700 Operating Environmen

CPU	Pentium® IV 1GHz or faster, Recommended: Pentium® IV 2.4GHz or faster		
Main storage memory	512MB or more, Recommended: 1 GB or more		
HDD capacity	Required capacity: 10 GB or more		
Network interface	1000BASE-T/100BASE-TX/10BASE-T		
Applicable OS	Windows® XP Professional (SP1)		

PDP Controller (for 65", 50" and 42" models)


- Function board design reduces wiring and saves space.
- Clear images made possible by digital connection using the function slot of the plasma display.
- Customised to maximise the performance of Panasonic plasma displays.
- Realistic display images achieved by a 1:1 pixel correspondence with Panasonic plasma displays.
- Can also be used in vertical display applications.

(Mounts in slots 1 & 2)

- Models with a pre-installed, digital signage system are also available.
- Easy to install, it requires only a network and power connection. The mouse/keyboard connections can be wireless, through the PCMCIA slots.



PLUG-VC250 series (Mounts in slots 1, 2 & 3)



opcomounous		
Applicable displays	Panasonic 65", 50" & 42" Plasma Displays	
CPU	ULV Pentium® M 900MHz	
Main storage memory	Standard 256MB DDR SO-DIMM	
Internal HDD	2.5" HDD 30GB x 1	
Network	100BASE-TX/10BASE-T x 1, Wake On LAN supported	
Interfaces	Serial x 2*1, USB2.0/1.1 x 2*2, Line In x 1, Line Out x 1, MIC x 1	
PCMCIA slot	2*3	
Preinstalled OS	Windows® XP Embedded	
Dimensions (W x H x D)	12.4" x 1.1" x 8.3" (315 x 29 x 211 mm) (including cooling fan)	
Weight	2.6 lbs. (1.2 kg)	
Power supply	Supplied from the plasma display	
Power consumption	20 W max.	
Standard	FCC Class A	
*1: One serial interface is connected internally.		

- *2: USB 1.1 is for HID (human interface devices) only. Maximum power supply for the two ports is 3.5 W. lower supply for the two slots is 2.0 W when using 5.0 V, and 3.6 W when using 3.3 V.