Preset Input Signals

							Option	nal Te	rmina	l Boar	d				
Si	gnal name	Horizontal Frequency (kHz)	Vertical Frequency (Hz)	Composite/Component Video	Component Video TY-42TM6A/Z	PC Input TY-42TM6P	RGB Active Through TY-42TM6G	Composite Video TY-42TM6B/V	BNC Dual Video TY-FB9BD	DVI-D (for PF series) TY-FB9FDD	DVI-D (for PH/PS series) TY-42TM6D	SDI TY-FB7SD	HD-SDI TY-F B9HD	HDMI TY-FB8HM	PC IN (D-Sub 15-pin) Fixed Terminal
_	NTSC	15.73	59.94	Υ				Υ	Υ						
Composite	PAL	15.63	50.00	Υ				Υ	Υ						
뻍	PAL60	15.73	59.94	Υ				Υ	Υ						
3	SECAM	15.63	50.00	Υ				Υ	Υ						
	Modified NTSC	15.73	59.94	Υ				Υ	Υ						
	525 (480)/60i	15.73	59.94	Υ	Υ	Υ	Υ					Υ	Υ		Υ
	525 (480)/60p	31.47	59.94	Υ	Υ	Υ	Υ			Υ	Υ			Υ	Υ
	625 (575)/50i	15.63	50.00	Υ	Υ	Υ	Υ					Υ	Υ		Υ
	625 (575)/50p	31.25	50.00	Υ	Υ	Υ	Υ				Υ				Υ
	625 (576)/50p	31.25	50.00							Υ				Υ	
8	750 (720)/60p	45.00	60.00	Υ	Υ	Υ	Υ			Υ	Υ		Υ	Υ	Υ
36	750 (720)/50p	37.50	50.00	Υ	Υ	Υ	Υ			Υ	Υ		Υ	Υ	Υ
eut	1125 (1080)/60i	33.75	60.00	Υ	Υ	Υ	Υ			Υ	Υ		Υ	Υ	Υ
틸	1125 (1080)/60p	67.50	60.00	Y*1	Y*1	Y*1	Y*1			Υ					Y*1
Component/RGB	1125 (1080)/50i	28.13	50.00	Υ	Υ	Υ	Υ			Υ	Υ		Υ	Υ	Υ
ပ	1125 (1080)/50p	56.25	50.00	Y*1	Y*1	Y*1	Y*1			Υ					Y*1
	1125 (1080)/30p	33.75	30.00	Υ	Υ	Υ	Υ						Υ		Υ
	1125 (1080)/25p	28.13	25.00	Υ	Υ	Υ	Υ						Υ		Υ
	1125 (1080)/24p	27.00	24.00	Υ	Υ	Υ	Υ						Υ		Υ
	1125 (1080)/24sF	27.00	48.00	Υ	Υ	Υ	Υ						Υ		Υ
	1250 (1080)/50i	31.25	50.00	Υ	Υ	Υ	Υ								Υ
	640 x 400 @70Hz	31.46	70.07	Υ	Υ	Υ	Υ								Υ
	640 x 480 @60Hz	31.47	59.94	Υ	Υ	Υ	Υ			Υ	Υ			Υ	Υ
	640 x 480 @72Hz	37.86	72.81	Υ	Υ	Υ	Υ								Υ
	640 x 480 @75Hz	37.50	75.00	Υ	Υ	Υ	Υ								Υ
	640 x 480 @85Hz	43.27	85.01	Υ	Υ	Υ	Υ								Υ
	852 x 480 @60Hz	31.47	59.94	Υ	Υ	Υ	Υ			Υ	Υ				Υ
	800 x 600 @56Hz	35.16	56.25	Υ	Υ	Υ	Υ								Υ
	800 x 600 @60Hz	37.88	60.32	Υ	Υ	Υ	Υ			Υ	Υ				Υ
	800 x 600 @72Hz	48.08	72.19	Υ	Υ	Υ	Υ								Υ
	800 x 600 @75Hz	46.88	75.00	Υ	Υ	Υ	Υ								Υ
	800 x 600 @85Hz	53.67	85.06	Υ	Υ	Υ	Υ								Υ
	1066 x 600 @60Hz	37.88	60.32	Υ	Υ	Υ	Υ			Υ	Υ				Υ
	1024 x 768 @50Hz	39.55	50.00							Υ					
	1024 x 768 @60Hz	48.36	60.00	Υ	Υ	Υ	Υ			Υ	Υ				Υ
	1024 x 768 @70Hz	56.48	70.07	Υ	Υ	Υ	Υ								Υ
_	1024 x 768 @75Hz	60.02	75.03	Υ	Υ	Υ	Υ								Υ
RGB	1024 x 768 @85Hz	68.68	85.00	Υ	Υ	Υ	Υ								Υ
	1366 x 768 @50Hz	39.55	50.00							Υ					
	1366 x 768 @60Hz	48.36	60.00	Υ	Υ	Υ	Υ			Υ	Υ				Υ
	1152 x 864 @60Hz	53.70	60.00							Υ					
	1152 x 864 @75Hz	67.50	75.00	Υ	Υ	Υ	Υ								Υ
	1280 x 960 @60Hz	60.00	60.00	Υ	Υ	Υ	Υ								Υ
	1280 x 960 @85Hz	85.94	85.00	Υ	Υ	Υ	Υ								Υ
	1280 x 1024 @60Hz	63.98	60.02	Υ	Υ	Υ	Υ			Υ					Υ
	1280 x 1024 @75Hz	79.98	75.03	Υ	Υ	Υ	Υ								Υ
	1280 x 1024 @85Hz	91.15	85.02	Υ	Υ	Υ	Υ								Υ
	1400 x 1050 @60Hz	65.22	60.00							Υ					
	1600 x 1200 @60Hz	75.00	60.00	Υ	Υ	Υ	Υ			Υ					Υ
	1600 x 1200 @65Hz	81.25	65.00	Υ	Υ	Υ	Υ								Υ
	1920 x 1200 @60Hz	74.04	59.95							Υ					
	Mac 13 (640 x 480)	35.00	66.67	Υ	Υ	Υ	Υ								Υ
	Mac 16 (832 x 624)	49.72	74.54	Υ	Υ	Υ	Υ								Υ
	Mac 21 (1152 x 870)	68.68	75.06	Υ	Υ	Υ	Υ								Υ

^{*1:} The PH/PS series does not accept these signals.

Note: When a signal having a resolution that exceeds the panel resolution is input, a simplified display will be produced.

Serial RS232C: D-Sub 9-Pin



6 7 8 9 1 2 3 4 5

(Male for PF series)

(Female for PH/PS series)

Pin Assignment and Signal Name

Pin No.	Signal name	Descriptions
1	CD	NC
2	RXD	Receive Data
3	TXD	Transmit Data
4	DTR	Not used
5	GND	Ground
6	DSR	Not used
7	RTS	Short Circuit
8	CTS	SHOIT GIIGUIL
9	RI	NC

Communication Parameters

Signal Level	Complied with RS232C
Synchronization	Asynchronous
Method	Asyliciliollous
Baud Rate	9600 bps
Parity	None
Character Length	8 bits
Stop Bit	1 bit
Flow Control	ı

PC Input: D-Sub 15-Pin (Female)



Signal Name

Pin No.	Signal name					
1	R (PR/Cr)					
2	G (Y)					
3	B (P _B /C _B)					
4	NC (Not connected)					
5	GND (Ground)					
6	GND (Ground)					
7	GND (Ground)					
8	GND (Ground)					

Supplied Remote Control

(Comes with every Panasonic Plasma Display model.)



Remote Control Functions Power Off Direct Input Selection (1/2/3/PC) Input Selection Surround On/Off Sound Mute On/Off Volume Up/Down Normalization (N) Exit (R) Digital Zoom
Dual Picture (MULTI PIP/SWAP/SELECT/MOVE) Picture Position/Size

Normal/ID Remote Selection

ID Number Set

Pin No. Signal name 9 NC (Not connected) GND (Ground) 11 NC (Not connected) SDA

HD/SYNC

VD

13

14

Panasonic ideas for life

Panasonic Broadcast & Television Systems Company

Division of Panasonic Corporation of North America

Executive Office: One Panasonic Way, 4E-7, Secaucus, NJ 07094 (201) 348-5300 EASTERN ZONE: One Panasonic Way, 4E-7, Secaucus, NJ 07094 (201) 348-7196

WESTERN ZONE: 3330 Cahuenga Blvd W., Los Angeles, CA 90068 (323) 436-3608

Government Sales: (201) 348-7567



Division of Matsushita Electric of Puerto Rico, Inc. San Gabriel Industrial Park, 65th Infantry Ave., K.M.9.5, Carolina, PR 00630 (787) 750-4300

Panasonic Canada Inc.

5770 Ambler Drive, Mississauga, Ontario L4W 2T3 (905) 624-5010

Simulated pictures on screen. Specifications are subject to change without notice. Printed in Japan

Panasonic ideas for life

9-Series Professional Plasma Displays



Presenting a New Standard in Plasma Performance

The Beauty of 1080p HD Images.

The Power of the World's Largest 103-inch Display.

Smooth Motion and Superb Image Rendering.

Welcome to the Next Generation Introducing Panasonic's 1080p HD Plasma Displays

Panasonic's new series of plasma displays for professionals is highlighted by our long-awaited 103-inch 1080p HD plasma display model, the largest* of its type in the industry.

Our new series offers the best in plasma displays in four ways: (1) Superb motion pictures, with the powerful viewing impact of smooth, high-resolution moving images on a large screen. (2) Outstanding expressivity across the entire color range specified in HDTV standards. (3) Superior tonal expression that produces crisper, richer blacks for true-to-life images. And (4) a full lineup of models to choose from, including a 103-inch 1080p HD model that debuts as biggest in the industry.

Panasonic plasma displays also give you a host of versatile functions, easy expandability, and the advanced specifications needed in the most demanding applications.

With our new plasma displays, Panasonic has high-performance solutions for all your professional needs.

*As of September 15, 2006, according to a Panasonic survey.



Ultimate 1080p HD Plasma Displays: Unleashing the Full Capability of 1080p HD

Panasonic introduces three professional 1080p HD plasma displays including the world's largest* plasma panel at 103 inches. Simply, the larger your screen size, the more detail you need your display device to deliver. Our new plasma panels incorporate a host of leading-edge technologies to reproduce clear, brilliant images with exceptional detail, true 1080p resolution and outstanding depth perception. The new models also provide smooth, sharp motion images, true-to-life color and the equivalent of 4,096 gradation steps. With their superior imaging performance, Panasonic's new plasma display panels unleash the full capability of 1080p HD.





TH-65PF9UK

65-inch (165 cm) diagonal 1080p High Definition Plasma Display



TH-103PF9UK

103-inch (260 cm) diagonal 1080p High Definition Plasma Display



TH-50PF9UK 50-inch (127 cm) diagonal 1080p High Definition Plasma Display

Advanced Technologies Deliver Superb 1080p HD Image Quality

True 1080p High-Definition Images


A Huge Screen — and Twice as Much Image Information

Our new 1080p HD plasma models feature about 2 million pixels (1920) horizontal x 1080 vertical) — about twice as many as our conventional HD models. Images are uniformly clear, sharp and super-detailed across the entire screen surface. With our industry-leading 103-inch panel about four times the size of a 50-inch panel — the viewing impact is nothing less than spectacular







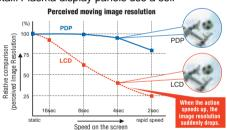


1080 HD Plasma Panel

Superior Moving Image Resolution

To deliver the full beauty of HD images, the display needs to render moving images in clear detail. Plasma display panels use a self-

illuminating system to boost resolution in images with fast motion. Panasonic brings out all the beauty inherent in 1080p HD, reproducing crisp, sharp images that move smoothly even when viewed on the 103inch screen.



PRESENTATIONS


- · All models incorporate a new TY-FB9FDD DVI-D terminal board that supports UXGA and WUXGA signals (simplified display mode). When connected to a PC Panasonic plasmas provide a big-screen display of data such as CAD images with outstanding clarity, detail and color accuracy.
- · Able to display highly detailed documents and medical images with exceptional clarity and sharpness. Panasonic 1080p HD models are suitable for use in conferences and presentations with large audiences.



Explore a Wider World of Video Applications

MONITORING

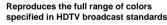
- Our 103-inch model is perfect for control rooms where crystal-clear display of detailed information is essential. The super-size screen makes it easy for everyone to see
- In image quality. Panasonic's extralarge-screen, high-resolution plasma models easily outperform projection displays. They can also be installed in places where bulky conventional direct-viewing displays could not.

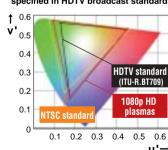


Superior Color Reproduction

Reproducing the Entire HDTV Color Range

HD sources are based on the HDTV standard rather than the conventional NTSC standard. In our new 1080p HD models, the panel phosphor characteristics closely match the HDTV-standard color gamut. This lets our plasmas reproduce the entire color range specified in the HDTV standard (ITU-R. BT709), so images are natural-looking and faithful to the original HD source.






Digital Color Reality for Accurate Reproduction of the **Ambience in Movies**

In Super Cinema mode, Digital Color Reality boosts precision in the digital control of color and brightness video data by a factor of four (white chromaticity fluctuation of less than 0.003). By continuously adjusting the white balance and performing gamma correction as scenes change, this technology accurately expresses the warmth of light, and reproduces delicate shading. With movie scenes especially, the new plasma displays create the kind of faithful ambience that were difficult for previous systems to deliver.







4,096 Equivalent Steps of Gradation

4,096 Gradation Steps — Tops in the Industry Thanks to Panasonic's advanced 16-bit digital image processing, our new

plasma models reproduce crisp, clear motion picture images with the equivalent of 4,096 gradation steps. This industry-leading gradation level not only creates richer, deeper blacks, it also enhances image depth, conveys fine detail, and recreates ambience with the kind of accuracy only a 1080p HD plasma

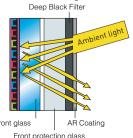
display can offer



Deep, Crisp Blacks and the **Industry's Highest Contrast**

Our New Real Black Creation technology achieves up to 5000:1 contrast — tops in the industry. This combines with our New Deep Black Filter and New AR Coating technologies, which help maintain crisp blacks even in bright image surroundings, to give images superb depth and textural quality.

New Deep Black Filter with AR Coating



For Applications Demanding the Highest Color Accuracy

TV/VIDEO PRODUCTION

- Digital Color Reality reproduces colors the way movie makers and colorists meant them to be seen.
- The new PDPs reproduce colors across the entire HDTV-standard range, so colors from HD sources are faithful and natural-looking.
- Now supporting 10-bit input signals, the new TY-FB9HD HD-SDI terminal board achieves precise color reproduction and rich gradation.
- The 1080p HD plasmas provide fulldigital processing from signal input to display, making them suitable for use



MUSEUMS/EXHIBITS

- Digital Color Reality technology provides detailed, true-to-life reproduction of colors in all kinds of images, from fine paintings to HD video programs. Panasonic's 1080p HD models render artistic images with
- Biggest in the industry, our 103-inch model is easily visible even in large spaces, so you can deliver more information to a greater number of



For Applications Demanding Visible Image Textures

DIGITAL SIGNAGE

- With an industry-leading 4,096 gradation steps, Panasonic's 1080p HD plasma models realistically convey the texture and surface quality
- Optional plug-in PC board and CAT5e system with software applications let you schedule and deliver rich multimedia content to your targeted audience at any time
- With the 103-inch model in portrait orientation, images of people can be shown in actual life-size to draw



MINI-THEATERS

- Panasonic's 1080p HD models provide outstanding motion image resolution, so movies are clear and sharp. The 103-inch screen is suitable for mini-theater applications.
- Digital Color Reality technology delivers accurate gradation from light to dark.
- The picture is clear and beautiful even when viewed from up close. The viewing angle is 45 degrees at a distance of twice the screen height. providing the kind of dynamism and presence enjoyed in movie theaters

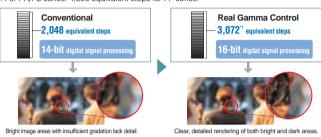


3.072*1 Equivalent Steps of Gradation for Finely **Nuanced Images**

Real Gamma Control

Instead of using first-stage, basic processing like other brands. Panasonic plasma displays use maximum 16-bit processing, the highest level in the industry, to process video signals all the way up to the gamma correction stage. While other brands use the number of signal bits for calculation, Real Gamma Control reproduces the actual image that appears on the screen at the world's highest level of 3,072*1 equivalent steps of gradation.

*1: For PH/PS series. 4,096 equivalent steps for PF series.




Max.10,000:1*2 Contrast Provides Superb Depth

New Real Black Creation

Panasonic's original New Real Black Creation technology helps achieve the industry's highest level of contrast at a maximum of

10.000:1*2 in dark image areas to reproduce exceptionally deep, rich blacks. This system suppresses unwanted graying by reducing the electrical pre-discharge to about 30% of the level of conventional plasma displays.

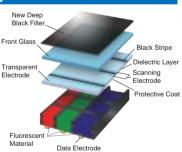
*2: For PH/PS series



Excellent Brightness Even in Bright Rooms

Advanced Plasma Display Panel

Use of improved panel materials and enhanced rib and electrode shapes have boosted the efficiency of our plasma display panels. We've also attained a stable, high-speed discharge to Transparer Electrode cope with the light intensity in the finely-controlled discharge, These features combine to increase screen brightness by 20%*3 compared with previous models. *3: For PH series. 5% for PS series.

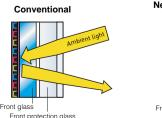


Industry's Best*4 Bright-Area Contrast

New Deep Black Filter

The New Deep Black Filter suppresses light transmittance and slashes the amount of external light reflected. This technology helps these displays achieve the industry's highest contrast ratio of 400:1 when viewed in bright surroundings. Reflection is minimal, so images are clean and distraction-free.

*4: As of April 1, 2006



New Deep Black Filter Front glass

Superior Expressive Detail

Contrast Management System

Original Panasonic technology optimizes the contrast by matching it to the images in each scene. Instead of losing gradation by making part of the image too bright or too dark, this new technology applies just the right amount of contrast correction for each part of the scene. The result brings natural beauty to all parts of the scene.



Rich, Vibrant Colors

Advanced 3D Color Management

The Color Management System achieves precise control based on 3D management in the color difference plane and brightness directions. This finer level of control produces more expressive images. Fresh Green



Smooth Diagonal Lines and Sharp, Clear Images

Sub-Pixel Controller

The Sub-Pixel Controller eliminates jagged or blurred diagonal lines and produces smoother edges. Unlike conventional systems in which the three RGB colors are processed together, this advanced system processes each color separately for crisper, more natural-looking images. Theoretically, this results in a 30% improvement in horizontal resolution compared with conventional systems.

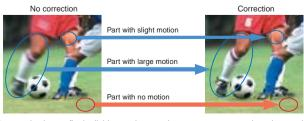




Even Scenes with Lots of Motion are Clear

Motion Pattern Noise Reduction

The Motion Pattern Noise Reduction circuit detects motion patterns that tend to generate noise, and makes adjustments to maximize image quality. It helps produce clean, sharp images with outstanding gradation, even in scenes with considerable motion. The result is a noticeable improvement in moving picture quality.



Panasonic plasma finely divides each scene into numerous parts, then detects the motion in each part and applies noise reduction where required.

Advanced Usability

Powerful Multi-Screen Display Systems

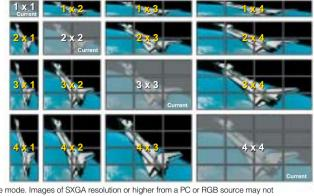
Advanced Image-Enlarging Function

This built-in image-enlarging function makes it easier to set up multi-screen systems with as many as 16 displays (4x4 configuration).

A new function lets you enlarge the image up to 4x vertically and horizontally independently, making it easy to set up a multi-screen system with up to four displays arranged either vertically or horizontally. For example, expand the image horizontally to 4x and leave it unchanged vertically, and you can create a system with four units side-by-side. This is ideal in bank lobbies, airports and other places where you want a large display system that can be read from a distance.

Thanks to the ID control function, you can use the standard remote control unit to control multiple panels individually.

There is also a mode that displays a full-screen image, including the edges (the width of the frame) of the display panel. This is especially suitable for displaying text information, since no words are hidden by the frame.







Note: Image-enlarging function does not work in Dual Picture mode. Images of SXGA resolution or higher from a PC or RGB source may not enlarge correctly. Some degradation occurs when images are enlarged. The image-enlarging function of the TH-42PS9UK is not the advanced image-enlarging function. The ambient temperature varies depending on the installation location. Provide sufficient air conditioning for

Long Service Life of 60,000 Hours

images at standard mode. Excludes afterimages and malfunctions.

positioned vertically to display portrait images, allowing

them to serve as effective storefront signboards. There's

Note: When using the display vertically, set it so the power button is on top.

Automatic Picture Positioning (PF series only)

The TH-50PF9UK or TH-37PH9UK cannot be positioned vertically.

Panasonic professional plasma displays can be

Ultra-Lightweight Cabinet

Panasonic's advanced PDP production technology made it possible to reduce the plasma panel glass thickness from 2.8 mm (0.1") to 1.8 mm (0.07"). This reduces overall weight by up to 15%*5 compared with previous models, making installation easier than ever. Using less glass benefits the environment, too.

*5: 42-inch HD model.

1:1 Pixel Mode (PF series only)

The 1:1 Pixel mode maps the 1920 x 1080 video content to 1080p HD panel pixels to display 100% of the original content. By skipping the scaling process, this mode is able to produce high-definition images in their original, 1:1 pixel form. When the 1:1 Pixel mode is switched off. the picture source is scaled for over-scanning and 97% of the original is displayed.

Note: 1920 x 1080 PC signals are always displayed in 1:1 mode.









Vertical Mounting

no need to install an optional fan kit.

Enhanced Screen Saver Functions

A variety of screen saver functions help lower the risk of uneven phosphor aging to the same level as CRT displays. You can also use the timer to set the screen saver operating cycles, operating time, and start and stop times. This lets you make settings that match your application.

This function automatically corrects the horizontal and vertical picture positions,

clock phase, and dot clock when an analog RGB signal is input. The adjustment

results in optimal standard values for the horizontal and vertical picture sizes.

The inner panel improvements give Panasonic plasma panels a long

service life of approximately 60,000 hours* even with their increased

*The time until panel brightness is reduced to half its initial level, when displaying moving

- White Bar Scroll: White bars move across the screen from left to right at regular intervals. Good for ordinary still-image displays.
- Screen Reversal: Displays images with the black and white reversed. Good for text displays
- Side Panel Adjustment: Brightens the black bands on the sides of the screen when displaying images in the 4:3 format. • Wobbling: Shifts the image's position by several pixels at fixed time intervals or
- according to the detected screen condition
- Peak Limit Mode: Lowers the peak brightness level (image contrast) by 30%.

Energy-Saving Functions

A broad range of environment-friendly functions help minimize energy

• DPMS (Display Power Management Signaling) Power is automatically turned on or off in response to a sync signal from the PC

connected to the built-in PC input terminal. Auto Power Off

When you're using a device connected to the multi-function slots, the display panel goes into standby mode after about 10 minutes if no sync signal is received.

Power Save Mode

Reduces the display's brightness.

• Standby Power Save Mode

Reduces power consumption when on standby. (Start-up may take a few moments once the display is in this mode.)

The Sound Menu gives you a choice of three sound settings (Standard/Dynamic/ Clear) to best match the kind of input source.

Note: The Sound Menu is not offered on the TH-103PF9UK.

Super Quiet Operation

Our "silence engineering" has eliminated the need for a fan on PS series and dramatically suppressed the fan noise on PF/PH series, to give you the kind of guiet operation that makes for a more pleasant viewing experience.

Advanced Dual Picture Mode

Panasonic plasma displays feature the Advanced Dual Picture Mode in addition to the conventional Dual Picture Mode. This mode lets you overlay a video image onto a full-screen PC image. For example, you can superimpose text information from a PC over a video clip, giving you a more effective way to present information.

When displaying two separate images, you can select the audio output from either source. Playing back the audio from the sub-source can be useful in teleconferencing, for example







Note: Dual Picture Mode cannot handle the following combinations of two analog signals Component - Component, Component - PC (RGB), PC (RGB) - Component, PC (RGB) - PC (RGB). The Advanced Dual Picture Mode may not work properly with some video signals.

Remote System Monitoring

In addition to the conventional display control command and power supply/input selection check command, Panasonic plasma displays feature a monitor command that lets you check the signal from a distant location. In conventional systems, you had to install a monitoring camera to check the images displayed on an advertising display panel or digital signage system. This monitor command, on the other hand, lets you monitor images by simply connecting a PC via a serial cable.

Multi-Function Slots

In addition to the fixed input interface, the Panasonic plasma display has three*1 interchangeable slots that let you add different combinations of optional terminal boards. This gives you the flexibility to add digital or analog capabilities, as necessary, and to customize your system for specific needs.

*1: 37-inch model comes with two interchangeable slots and fixed terminals.


Standard-Equipped Terminals

You can mount optional terminal board in a vacant slot. Or, you can remove the standard terminal boards and mount optional boards.

TH-103PF9UK TH-65PF9UK TH-50PF9UK



TH-37PH9UK



Optional Terminal Boards

RGB Active Through Terminal Board (mounts in slots 1 & 2)

TY-42TM6G



• Sends the signal that's input via the PC IN terminal to a second display connected to the PC OUT terminal. This connectability adds convenience when configuring a multi-screen system.

The characters in red are added for explanation

BNC Dual Video Terminal Board (mounts in slot 1 or 2)

TY-FB9BD



Composite/Component Video Terminal Board (mounts in slots 1 & 2, or slots 2 & 3)

TY-42TM6Y



Ir Through Terminal Board (mounts in any slot)



Also, it can be used to control only Panasonic AV equipments

SDI/HD-SDI Terminal Board (mounts in slot 1 or 2)

SDI Terminal Board TY-FB7SD HD-SDI Terminal Board TY-FB9HD



DVI-D Terminal Board (mounts in slot 1 or 2)

TY-FB9FDD (for PF series) TY-42TM6D (for PH/PS series)



- Lets you connect a PC or other compatible digital equipment that outputs digital RGB signals (DVI-D compliant).
- Supports HDCP.
- TY-FB9FDD is compatible with UXGA/WXGA signals (compressed display).

BNC Component Video Terminal

Board (mounts in any slot)

Board (mounts in any slot)

TY-42TM6Z

TY-42TM6A

HDMI Terminal Board (mounts in slot 1 or 2)

TY-FB8HM



HDMI

• Enables fully digital connection of signals from HDMI-compatible DVD players and other digital equipment for blur-free images with no color

Standards compliance	HDMI ver.1.1
Compatible video format	525/60p, 625/50p, 750/60p, 750/50p, 1125/60i, 1125/50i, VGA60
* High-Definition Mult	imedia Interface and HDMI are trademarks of

BNC Composite Video Terminal Board (mounts in slot 1 or 2)

TY-42TM6B





RCA Component Video Terminal RCA Composite Video Terminal Board (mounts in slot 1 or 2)

TY-42TM6V



PC Input Terminal Board (mounts in any slot)

TY-42TM6P



· Lets you display images from two or more PCs.

* Does not support the DPMS function.

• Supports the serial digital interface (SDI) used in broadcasting.

Provides fully digital transmission for clear, clean image displays.

• The TY-FB9HD supports HDTV.

Specifications		
	TY-FB7SD	TY-FB9HD
Standards compliance	SMPTE259M-C	SMPTE292M, SMPTE259M-C
Compatible video	525/59.94i	525/59.94i, 625/50i, 750/60p: 59.94p, 750/50p, 1125/30p,
format	625/50i	1125/24p, 1125/25p, 1125/60i: 59.94i, 1125/50i, 1125/24sF: 23.98sF

Peripherals

Note: Specifications of peripherals on this page are subject to change without notice.

Twisted-Pair-Cable Transmission System Products

Twisted-Pair-Cable Receiver Board KE0101CR-BW (Mounts in any slot*)



*Should be mounted in slot 1 to send the display control signal. Display control signal transmission is one-way

- Makes it possible, using a single CAT5e cable, to simultaneously send video signal (RGB, component, or composite), audio signal and the display control signal.
- * To send a composite video signal, the Composite Video Terminal Board (TY-FB9BD, 42TM6Y 42TM6B or 42TM6V) must be mounted in the slot of the Plasma
- This reduces both costs and setup time compared with a conventional BNC cable connection
- XGA signals (1024 x 768 pixels) can be sent up to 500 ft.

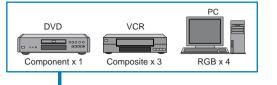
For the latest information on the Twisted-Pair-Cable Receiver Board, please visit the following website:

http://www.kowa.co.jp/i-master/cat5-eng

Twisted-Pair-Cable Transmitter/Active Switcher KE811CT



- * Makes it possible to simultaneously transmit video, audio and control signals over a single CAT5e cable to external equipment.
- * Allows plasma display control (Power On/Off, Video Switching, Mute, Volume Up/Down etc.) via RS-232C.
- * Enables combined use with the KE0108CH-DW Distributor.





XGA signals can be sent up to 500 ft.







Twisted-Pair-Cable Distributor KE0108CH-DW Distributes one input to eight output channels.




PDP Controller (for 103", 65", 50" and 42" models)

PLUG-VC251 series (Mounts in slots 1, 2 & 3)



- Plug-in PC to facilitate turnkey solutions.
- Clear images made possible by digital connection using the function slot of the plasma display
- Customized to maximize the performance of Panasonic plasma displays.
- Realistic display images achieved by a 1:1 pixel correspondence with Panasonic plasma displays.
- Can also be used in vertical display applications.
- · Models with a pre-installed, digital signage system are also available
- Easy to install, it requires only a network and power connection.



Specifications	
Applicable displays	Panasonic 103", 65", 50" & 42" Plasma Displays
CPU	Celeron M 373 (1GHz)
Main storage memory	Standard 256MB DDR SO-DIMM
Internal HDD	2.5" HDD 40GB x 1
Network	100BASE-TX/10BASE-T x 1, Wake On LAN supported
Interfaces	Serial x 2*1, USB 2.0/1.1 x 2*2, Line In x 1, Line Out x 1, MIC x 1
Dimensions (W x H x D)	12.4" x 1.6" x 8.3" (315 x 40 x 211 mm) (including cooling fan)
Weight	2.6 lbs. (1.2 kg)
Power supply	Supplied from the plasma display
Power consumption	20 W max.
Ctondord	FCC Class A

^{*1:} One serial interface is connected internally.

^{*2:} USB 1 is for HID (human interface devices) only. Maximum power supply for the two ports is 3.5 W.

Plasma System Solutions

HD-SDI System for Broadcast Use

Using the HD-SDI Terminal Board

The 1080p HD plasma model adapts easily to systems that use HD-SDI, the digital interfaces used in broadcasting and video production. Simply plug the HD-SDI terminal board into the function slot, and you get crisp, clear 1080p HD images for the studio or control room.

• Suitable as an HD Master Monitor

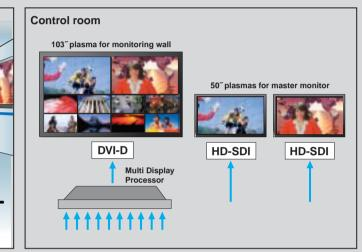
With outstanding reproducibility across the entire HDTV-standard (ITU-R, BT709) color range, Panasonic 1080p HD panels deliver faithful, natural-looking colors from HD sources. And because they provide full-digital signal processing from input to display, these models are suitable for use as HD master monitors.

Adapts Easily to HD-SDI Systems

The TY-FB9HD HD-SDI terminal board supports 10-bit input signals, for greater color reproduction precision and richer gradation.







• Monitor Multiple Sources on a Single 103-inch Screen

screen can be divided into sub-screens for monitoring multiple

• Ideal as a Studio Monitor

see images for performers and production crew.

Connect the 103-inch model to a multi-display processor, and the

sources. This gives you an efficient way to view different images at

The 103-inch model makes an ideal display monitor in a large studio.

The large screen and wide viewing angle provide big, clear, easy-to-

Display Systems for Large Lecture Halls

Using Twisted-Pair-Cable Receiver and Twisted-Pair-Cable Transmitter/Active Switcher

Via CAT5e cable, send the display control signal and video/audio signals from a Twisted-Pair-Cable Transmitter/Active Switcher with 8 input and 2 output terminals, and you can display high-resolution video content at a distant location. This kind of system can be used in large lecture halls, public spaces and medium-size stores.

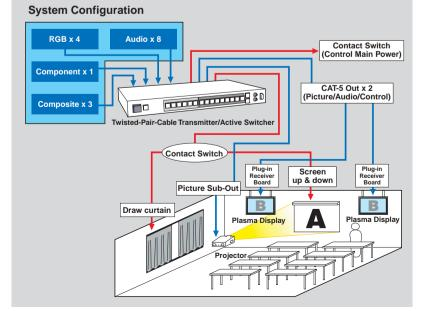
Long-Distance Transmission of High-Quality Video Signals

High-resolution XGA images, sound and RS232C control signal are transmitted approximately 500-ft over a single cable. Plasma control signals can also be sent over the same cable to allow remote operation of power ON/OFF and other functions.

Higher Signal Quality, Lower Costs, and Easier Installation

Thin, lightweight CAT5e twisted-pair cables do a better job of preventing signal degradation than coaxial cables. They also reduce costs and shorten the time needed for installation.





Simple Multi-Screen System

Using the RGB Active Through Terminal Board

You can easily configure a multi-screen system by using the RGB Active Through Terminal Board with the display's advanced image-enlarging function. This lets you disseminate information in a timely manner by updating the content over a network. You can also connect to a Blu Ray player for 1080p playback. This system is ideal for places where many people gather, such as business complexes and event venues.

Image Displays with Eye-Catching Impact

The advanced image-enlarging function, with its variable horizontal and vertical display capability, creates displays that are effective on stages, near entranceways, and virtually anywhere.

Simple System Configuration

Multi-screen systems generally require matrix switchers, image enlargers and other equipment, together with complicated wiring. With the RGB Active Through Terminal, you simply connect each display with a cable to build a large-screen multi-display system. Combined with the light weight of the displays, this makes it super easy to configure a highly effective system.

Remote Control Over a Network

Because the content can be updated by using an existing network, the information being displayed can be quickly and easily updated*1. Monitoring commands also let you check the display status from a remote location.

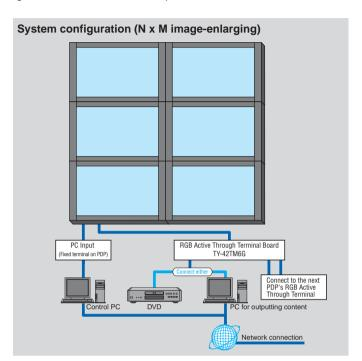
*1: You will need to procure control software.

Note: The advanced image-enlarging function for N x M multi-screen system is not offered on the TH-42PS9UK.



Total Display Control with a Single Remote

The remote control that comes with the display is equipped with a "Display ID Control" function that allows you to control up to nine displays with the one remote.



Effective Interactive System

Using the Ir Through Terminal Board, BNC Dual Video Terminal Board, and Touch Panel

Function slots make it possible to combine various types of video equipment into an interactive system capable of reproducing a wide range of visual materials. Using the Ir Through Terminal Board, the video equipment can be operated by remote control while it is stored in racks to keep the room neat and tidy. The touch panel adds to the persuasive power of presentations and explanations. This system is ideal for seminar rooms, meeting rooms, or small lecture halls.

• Supports a Wide Variety of Video Sources

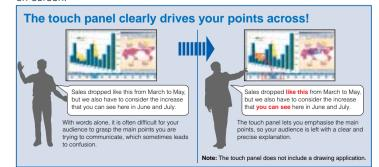
The BNC Dual Video Terminal Board and Component Video Terminal Board enable connection to various video devices. You can display images from VCRs, S-VHS VCRs, DVD players, and more.

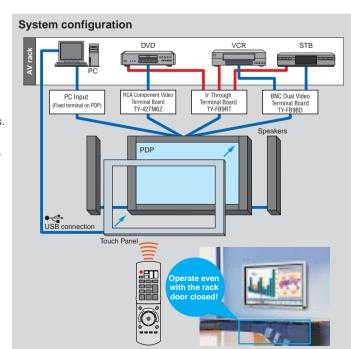
• Keeps the Room Neat and Attractive

The video devices can be connected to the Ir Through Terminal Board and placed out of the way in racks. Each device can then be operated via the remote control sensor on the display. You can even close the rack doors to keep the room interior neat and uncluttered for more comfortable discussions.

• Clear Visual Communications

With the touch panel, you can write comments directly onto the screen. Make your meetings more precise by clearly notating the materials displayed on-screen.





DIGITAL SIGNAGE



Joe's Best Burger, Queens, New York, USA



Rams Head® Live!, Baltimore, USA

MEDICAL CARE



Shopping Mall, Budapest, Hungary Ehime University Hospital, Toon, Japan



TV PRODUCTION




Asahi Broadcasting Corporation, Osaka, Japan




103" plasmas in NBC's "Football Night in America" studio, New York, USA

AMUSEMENT



HD Aquarium, Coconut Grove, USA



Bowling Alley, Nagoya, Japan

EDUCATION



School, Addis Ababa, Ethiopia



Waseda University, Shinjuku, Japan

CONTROL ROOM






Vatican Museum

13

1080p HD Models









HD Models





SD Model

TH-103PF9UK 103-inch (260 cm) diagonal 1080p High Definition Plasma Display

TH-65PF9UK 65-inch (165 cm) diagonal 1080p High Definition Plasma Display

TH-50PF9UK 50-inch (127 cm) diagonal 1080p High Definition Plasma Display

TH-50PH9UK 50-inch (127 cm) diagonal High Definition Plasma Display

TH-42PH9UK 42-inch (106 cm) diagonal High Definition Plasma Display

TH-37PH9UK 37-inch (94 cm) diagonal High Definition Plasma Display

TH-42PS9UK 42-inch (106 cm) diagonal Progressive Wide Plasma Display

Specifications

	TH-103PF9UK	TH-65PF9UK	TH-50PF9UK			
DISPLAY						
Screen Size (Diagonal)	103-inch	65-inch	50-inch			
Aspect Ratio	16:9	16:9	16:9			
Effective Display Area (W x H)	89.3" x 50.3" (2,269 x 1,277 mm)	56.5" x 31.8" (1,434 x 807 mm)	43.5" x 24.5" (1,106 x 622 mm)			
Resolution (H x V)	1,920 x 1,080 pixels	1.920 x 1.080 pixels	1.920 x 1.080 pixels			
Pixel Pitch (H x V)	1.182 x 1.182 mm		0.576 x 0.576 mm			
Contrast Ratio (Bright-area*1)						
Gradation						
IGNAL COMPATIBILITY		.,==== (=======)				
Scan Rate	Hor	izontal frequency: 15 — 110 kHz; Vertical frequency: 48 —120	D Hz			
PC Signal Compatibility						
	<u> </u>		*			
Supported Video Standards						
Video Signal Compatibility	525 (480)/60i 60n: 625 (575)/50i		5n 30n 60n 50n 1250 (1080)/50i			
NPUT/OUTPUT	020 (100)/001, 00p, 020 (010)/001,	00p, 100 (120)(00p, 00p, 1120 (1000)(001, 001, 21p, 2101, 21	00, 000, 000, 000, 1200 (1000)/001			
ixed Terminals						
PC IN	Mini D-sı	th 15nin x 1: Analog RGR/Component: Plug & Play (VFSA D	DC 1/2B)			
AUDIO IN	Willi D 31		50 1/25)			
SERIAL						
nterchangeable Terminals		D-Sub 9-piil X 1, External control, 113-2326 compatible				
Slot1						
31011	Vacant	Vacant	Vacant			
	vacani	vacam	vacani			
ClotO		DVI D In (DVI 04 pin v 1)				
51012						
		Audio III (IVI3 Jack X 1, L/R. 0.5 VIIIIS)				
DVI-D In (DVI 24-pin x 1), Audio In (M3 jack x 1; L/R: 0.5 Vrms) Slot3 Component In (BNC x 3, Analog RGB/Component).						
31013						
		16.9				
LECTRICAL						
Power Requirements	240 V AC, 50 Hz/60 Hz	120 V AC. 50 Hz/60 Hz	120 V AC. 50 Hz/60 Hz			
Power Consumption	1550 W					
Power off condition	0.5 W					
Stand-by condition	Save Off: 1.5 W. Save On: 1.3 W					
SOUND	0.00 0 m. 1.0 vv, 0.00 0 m. 1.0 vv	5440 OH. 1.5 W, 5440 OH. 5.5 W	04.0 011. 1.0 W, 04.0 011. 0.0 W			
Audio Output	Line Out (L/R)	20 W (10 W + 10 W) (10 % THD)	16 W (8 W + 8 W) (10 % THD)			
/ECHANICAL	Line out (E/H)	20 W [10 W + 10 W] (10 % 111b)	10 W [0 W + 0 W] (10 % 111b)			
Dimensions (W x H x D*2)	95.0" x 55.9" x 5.1"	61 2" v 36 4" v 3 0"	47 6" v 28 5" v 2 7"			
Difficusions (W X 11 X D)	(2,414 x 1,421 x 129 mm)					
Weight (approx.)	485 lbs. (220 kg)					
PERATING ENVIRONMENT	400 IDS. (220 Kg)	103.1 IDS. (74 Kg)	93 IDS. (42 Kg)			
		000E 4040E (000 4000)				
Temperature						
Humidity						
Altitude	0 — 7,800 feet (0 — 2,400 m)	0 — 9,100 feet (0 — 2,800 m)	0 — 9,100 feet (0 — 2,800 m)			
MI REGULATIONS						
		FCC Part 15 Class-B, ICES-003				
SAFETY STANDARDS						
		UL6500 Ver. 2				

^{*1:} Measured at 100 lux.

	TH-50PH9UK	TH-42PH9UK	TH-37PH9UK	TH-42PS9UK					
DISPLAY									
Screen Size (Diagonal)	50-inch	42-inch	37-inch	42-inch					
Aspect Ratio	16:9	16:9	16:9	16:9					
Effective Display Area (W x H)	43.5" x 24.5" (1,106 x 622 mm)	36.2" x 20.4" (920 x 518 mm)	32.2" x 18.1" (818 x 461 mm)	36.2" x 20.4" (920 x 518 mm)					
Resolution (H x V)	1,366 x 768 pixels	1,024 x 768 pixels	1,024 x 720 pixels	852 x 480 pixels					
Pixel Pitch (H x V)	0.810 x 0.810 mm	0.900 x 0.675 mm	0.800 x 0.635 mm	1.080 x 1.080 mm					
Contrast Ratio (Bright-area*1)		Max. 10,0	00:1 (400:1)						
Gradation		3,072 step	s (equivalent)						
SIGNAL COMPATIBILITY									
Scan Rate		Horizontal frequency: 15 — 110 k	Hz; Vertical frequency: 48 —120 Hz						
PC Signal Compatibility	VGA, SVGA, XGA	VGA, SVGA, XGA	VGA, SVGA	VGA					
, ,	SXGA, UXGA (Compressed)	SXGA, UXGA (Compressed)	XGA, SXGA, UXGA (Compressed)	SVGA, XGA, SXGA, UXGA (Compress					
Supported Video Standards	(, , , , , , , , , , , , , , , , , , ,		SECAM. Modified NTSC	, , , , , , , , , , , , , , , , , , , ,					
Video Signal Compatibility	525 (480)/60i, 60p; 625 (575)/5	0i, 50p: 750 (720)/60p, 50p: 1125	(1080)/60i, 50i, 24p, 24sF, 25p, 30p	SMPTE274M, 1250 (1080)/50i					
INPUT/OUTPUT	(0.0)		, , , , , , , , , , , , , , , , , , , ,	, , , , , , , , , , , , , , , , , ,					
Fixed Terminals									
PC IN	Mir	ni D-sub 15pin x 1: Analog RGB/Co	omponent; Plug & Play (VESA DDC 1/	(2B)					
AUDIO IN Milit u-sau 15pin X 1, Anarug Adorcomponent, Frug & Fray (VESA DUC 1/26) Militack x 1 Militack x 1									
SERIAL		D-sub 9-pin x 1, External control, RS-232C compatible							
Interchangeable Terminals		p, <u>-</u>							
Slot1			CVBS In (BNC x 1, Composite), Audio In (L/R)						
0.000	Vacant	Vacant	(RCA pin jack x 2); S-Video In (S-Video x 1),	Vacant					
	- Tubum	Tuou	Audio In (L/R) (RCA pic jack x 2)	radani					
Slot2	CVBS In (BNC x 1, Composite), A	Audio In (L/R) (RCA pin jack x 2):		CVBS In (BNC x 1, Composite), Audio In (L					
		dio In (L/R) (RCA pic jack x 2)		(RCA pin jack x 2); S-Video In (S-Video x					
	0 1.000 iii (0 1.000 x 1), 7.00	210 III (2711) (11071 p10 Jaon x 2)	Audio In (L/R) (RCA pin jack x 2)	Audio In (L/R) (RCA pic jack x 2)					
Slot3	Component In (BNC x 3	Analog RGB/Component),		Component In (BNC x 3,					
0.0.0		RCA pin jack x 2)	_	Analog RGB/Component),					
	7.00.0 (2,7.1) (1	nor pin jack x 2/		Audio In (L/R) (RCA pin jack x 2					
ELECTRICAL				Audio III (E/TI) (Hort piii juok x 2					
Power Requirements	120 V AC, 50 Hz/60 Hz	120 V AC. 50 Hz/60 Hz	120 V AC, 50 Hz/60 Hz	120 V AC, 50 Hz/60 Hz					
Power Consumption	460 W	345 W	300 W	290 W					
Power off condition	0.1 W	0.1 W	0.1 W	0.1 W					
Stand-by condition	Save Off: 0.5 W. Save On: 0.3 W	Save Off: 0.6 W. Save On: 0.4 W	Save Off: 0.6 W. Save On: 0.4 W	Save Off: 0.6 W. Save On: 0.4 V					
SOUND	0470 OH. 0.0 W, 04VC OH. 0.0 W	0000 011. 0.0 W, 0000 011. 0.4 W	5475 511. 0.0 VV, 54VC 511. 0.4 VV	04.0 311. 0.0 W, 04.0 011. 0.4 V					
Audio Output		16 W I W I W	3 W] (10 % THD)						
MECHANICAL		0 4 VV 0] VV 01	5 W] (10 % 111b)						
Dimensions (W x H x D*2)	47.6" x 28.5" x 3.7"	40.2" x 24.0" x 3.5"	36.2" x 21.7" x 3.5"	40.2" x 24.0" x 3.5"					
Dilligionia (M X Ll X D -)	(1,210 x 724 x 95 mm)	(1,020 x 610 x 89 mm)	(920 x 550 x 89 mm)	(1,020 x 610 x 89 mm)					
Weight (approx.)	81.6 lbs. (37.0 kg)	59.5 lbs. (27.0 kg)	50.6 lbs. (23.0 kg)	57.3 lbs. (26.0 kg)					
OPERATING ENVIRONMENT	81.0 lbs. (37.0 kg)	59.5 lbs. (27.0 kg)	50.0 lbs. (25.0 kg)	57.5 lbs. (20.0 kg)					
		2005 4040	F (0°C — 40°C)						
Temperature									
Humidity			Ion condensation)	0 0 000 fact (0 0 000)					
Altitude		0 — 9,100 feet (0 — 2,800 m)		0 — 9,800 feet (0 — 3,000 m)					
EMI REGULATIONS		F00 F : 15 0	lass-B. ICES-003						

^{*1:} Measured at 100 lux.

Hospitality **Plasma Models Also Available**



TH-42PR9U 42-inch HD model

TH-42PG9U 42-inch SD model



TH-37PR9U 37-inch HD model TH-37PG9U

37-inch SD model

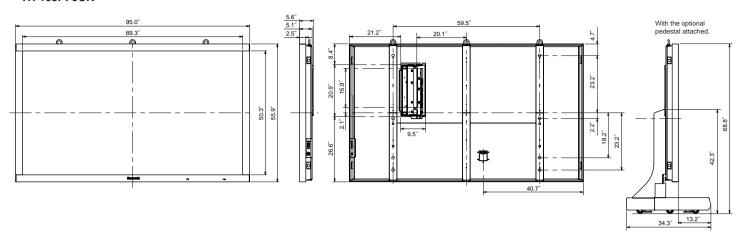
15

^{*2:} Exclusive of protruding portion

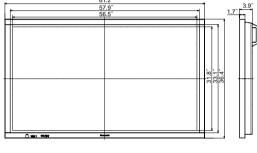
^{*2:} Exclusive of protruding portion

(Unit: inch)

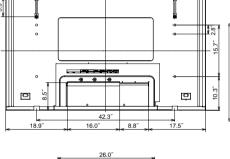
TH-103PF9UK



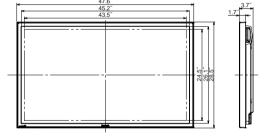
TH-65PF9UK

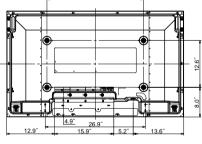










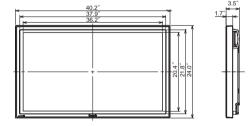




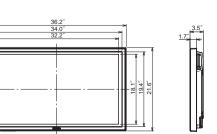
With the optional

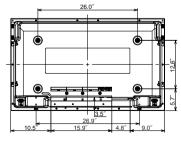
With the optional pedestal attached

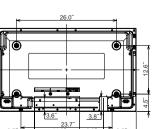


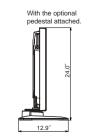












Options

Touch Panel



* The photo above shows the TY-TP65P8-S and may differ slightly from the actual final product appearance of TY-TP50P8-S and TY-TP42P8-S.



TY-TP65P8-S (for TH-65PF9UK)

TY-TP50P8-S (for TH-50PF9UK/50PH9UK) **TY-TP42P8-S** (for TH-42PH9UK/42PS9UK)

This add-on touch panel lets you write directly onto the screen with a light touch. Ideal for adding written comments during a presentation or meeting.

- Highly reliable optical sensor system
- Outstanding resolution, easy operation
- Thin design makes a precise fit with display screen
- Lets you use display as a "whiteboard"

Note: The touch panel does not include a drawing application.

	TV TRCEPO O	TV TREADO O	TV TD 40 D0 0					
	TY-TP65P8-S	TY-TP50P8-S	TY-TP42P8-S					
Applicable display devices	Panasonic 65" plasma display	Panasonic 50" plasma display	Panasonic 42" plasma display					
Detection system		Infrared ray interruption						
Panel aperture (W x H)	57.3" x 32.0" (1455 x 812 mm)	44.4" x 25.4" (1129 x 645 mm)	37.2" x 20.9" (945 x 531 mm)					
Detection range (W x H)	56.7" x 32.0" (1440 x 812 mm)	43.5" x 24.4" (1104 x 620 mm)	36.2" x 20.2" (920 x 513 mm)					
Effective detection range	Above detection	range + 0.04" (1.0 mm) top, botto						
Operating modes	Input p	Input point, Continuous, End point detection *1						
Resolution	2881 (H) x 1625 (V) *1	2209 (H) x 1241 (V) *1	1841 (H) x 1033 (V) *1					
Detection pitch	0.08" x 0.08" (2.0 x 2.0 mm)							
Output system	Coordinate output							
Optical elements	361 (H) x 204 (V)	277 (H) x 156 (V)	231 (H) x 130 (V)					
Optical element pitch		0.16" x 0.16" (4.0 x 4.0 mm)						
Minimum stylus		0.24" x 0.24" (6.0 x 6.0 mm)						
Scan speed	First touch: 45 msec/frame max.	First touch: 30 r	nsec/frame max.					
	Moving: 10 msec/frame max.	Moving: 8 ms	ec/frame max.					
Interface	USB1.1 compliant; Si	gnal: +DATA, -DATA, VCC, GND;	I/F connector: TYPE B					
Panel shape		Flat panel						
Dimensions (W x H x D) *2	62.9" x 37.4" x 2.8"	49.5" x 30.4" x 2.7"	42.2" x 25.9" x 2.7"					
	(1598 x 951 x 72 mm)	(1257 x 773 x 69 mm)	(1073 x 659 x 69 mm)					
Weight (Except bracket)	11.0 lbs. (5.0 kg)	12.8 lbs. (5.8 kg)	11.0 lbs. (5.0 kg)					
Escutcheon (frame)	Aluminum	Aluminum	, ABS rosin					
Power supply (voltage)	DC + 5	$V \pm 10\%$ (Supplied from USB bus	power)					
Electric current		DC + 5 V max. 400 mA						

^{*1:} When using the specific driver software.

Anti-Glare Filter

TY-AR65P9W (for TH-65PF9UK) TY-AR50P9W (for TH-50PF9UK/50PH9UK)

TY-AR42P9W (for TH-42PH9UK/42PS9UK)

Note: You cannot mount both a Touch Panel and an Anti-Glare Filter at the same time.

Detachable Stereo Speakers



TY-SP65P7W-K (for TH-65PF9UK)

Configuration: 2-way, 3-speaker Dimensions (W x H x D): 3.9" x 36.4" x 3.5" (100 x 925 x 90 mm) Weight: 4.9 lbs. (2.2 kg)/each

TY-SP50P8W-K (for TH-50PF9UK/50PH9UK)

Configuration: 2-way, 3-speaker

Dimensions (W x H x D): 4.2" x 28.5" x 3.5" (107 x 724 x 88 mm) Weight: 4.4 lbs. (2.0 kg)/each

TY-SP42P8W-K (for TH-42PH9UK/42PS9UK)

Configuration: 2-way, 3-speaker Dimensions (W x H x D): 4.2" x 24.0" x 3.5" (107 x 610 x 88 mm) Weight: 4.4 lbs. (2.0 kg)/each

TY-SP37P8W-K (for TH-37PH9UK)

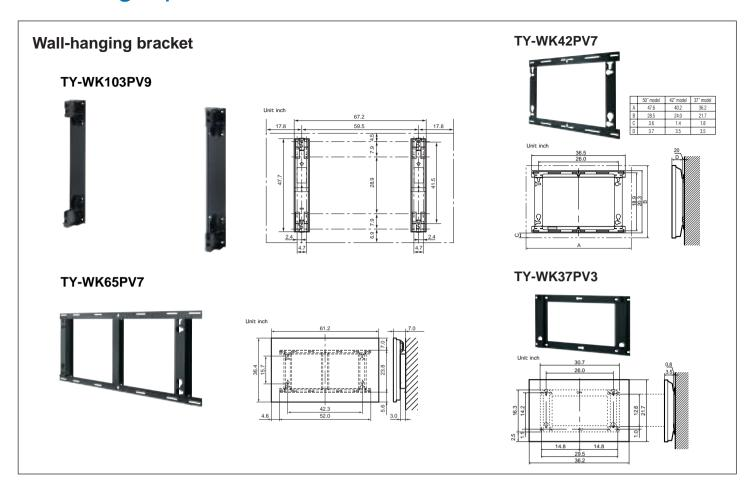
Configuration: 2-way, 3-speaker

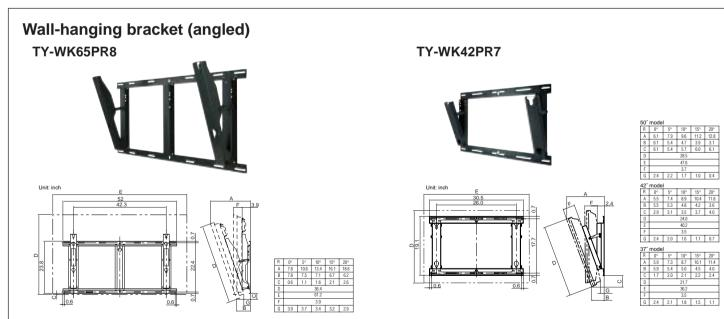
Dimensions (W x H x D): 4.2" x 21.7" x 3.5" (107 x 550 x 88 mm) Weight: 4.4 lbs. (2.0 kg)/each

17

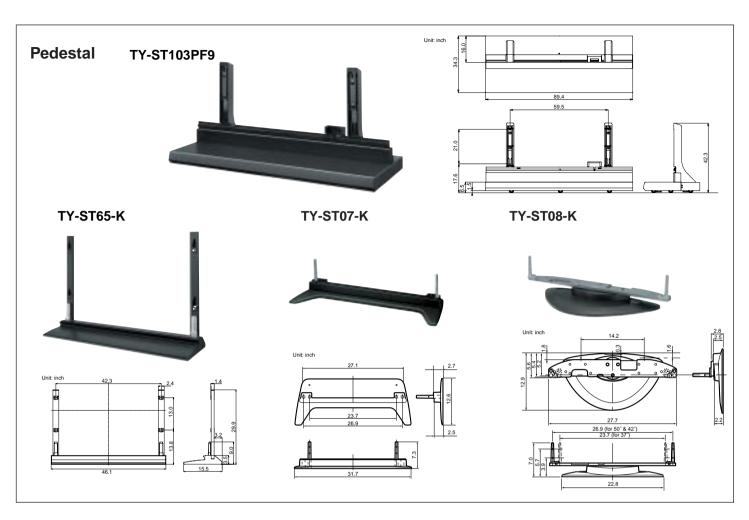
^{*2:} Except bracket, inclusive of protruding portion.

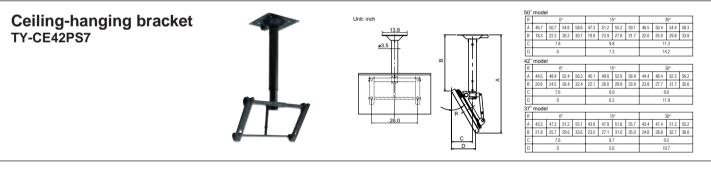
Mounting Options

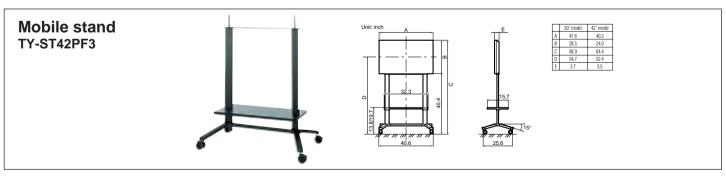












Compatible Mode	compatible Models at a Glance ●: Compatible; —: Not compatible												
	TY-ST103PF9	TY-ST65-K	TY-ST07-K	TY-ST08-K	TY-WK103PV9	TY-WK65PV7	TY-WK42PV7	TY-WK37PV3	TY-WK65PR8	TY-WK42PR7	TY-WK42DR1	TY-ST42PF3	TY-CE42PS7
TH-103PF9UK	•	_	_	_	•	_	_	_	_	_	_	_	_
TH-65PF9UK	_	•	_	_	_	•	_	_	•	_	_	_	_
TH-50PF9UK/50PH9UK	_	_	•	•	_	_	•	_	_	•	•	•	•
TH-42PH9UK/42PS9UK	_	_	•	•	_	_	•	_	_	•	•	•	•
TH-37PH9UK	_	_	•	•	_	_	•	•	_	•	_	_	•